## Appendix 1. Some timbers used by Kings Fourth Generation Woodworking Co.

By kind permission of Kings Fourth Generation Woodworking Co., Broadway, P.O. Box 194, Carterton, New Zealand, telephone +64-6-379 8812, fax +64-6-379 8919, email timbertops@generation-4.co.nz, web www.generation-4.co.nz/timber.html



**New Zealand Native Timbers** 



\* The only sustainably grown New Zealand native species

Tawa

Totara



Black Totara



### **NZ Plantation Timbers**





Company | Technical | Timber Gallery | Showcase | Agents | Enquiries | Competition | Home

### Appendix 2. IUFRO Breeding theory and progeny testing: Eucalyptus and Acacia breeding programs in some Asian countries

Chris Harwood, Ensis, Private Bag 12, Hobart 7001, Australia.

Downloaded from http://iufro.uncronopio.org/node/6

At the IUFRO Conference "Eucalyptus in a Changing World" in Aveiro, Portugal, in October 2004, I was struck by a remark made in one of the sessions to the effect that little work on eucalypt breeding seems to be going on in Asian countries. While some of the work is underreported in the international literature, many Asian countries in fact have well-advanced programs of domestication and genetic improvement for eucalypt species and other tree genera of Australian origin.

Australian tree genera are very prominent in tropical and subtropical plantation forestry (Evans and Turnbull 2004). In addition to their use in formal plantations, eucalypts and other Australian species are planted widely in rows or as individual trees on farms, around homesteads, and along canals and roadsides throughout much of the warmer regions of the world. Plantations of *Acacia* species of Australian origin are estimated to occupy about 2 M hectares, and continue to expand rapidly (Midgley and Turnbull 2003). Planting of Australian species as exotics began in the late 18th century, and has continued at an accelerating rate, despite some controversies over issues such as weediness, water use, social impacts and land ownership.

Commencing in the 1960s, with the support of FAO and IUFRO, international species and provenance trials based largely on seed collections made by CSIRO's Australian Tree Seed centre were established in many countries. The most productive species and provenances of *Eucalyptus* and *Acacia*, and other Australian genera prominent in tropical plantation forestry such as *Casuarina, Grevillea* and *Melaleuca* were identified. Important new plantation species such as *A. crassicarpa* were "discovered" and domesticated in this process. Over the past twenty years, *A. crassicarpa* has gone from a virtually unknown tree in the wilds of north Queensland and New Guinea to a major commercial plantation species for pulp and paper in Southeast Asia (Midgley and Turnbull 2003). China, Indonesia, Thailand and Vietnam all now have well-established progeny testing programs and seed orchards for this species.

Inbreeding and negative selection, often from a sub-optimal initial introduction, have caused severe genetic deterioration in many unmanaged land races of key Australian tree species, with resulting declines in the productivity of plantations based on informally collected seed (Harwood et al. 2004). Over the 1980s and 1990s, strong efforts were made to establish incountry mass-production of genetically improved planting stock based on superior provenances of key species, through seed orchards and clonal programs. Government research agencies and some private companies in many Asian countries now have wellestablished breeding populations based on appropriate provenances of their key species, and seed orchards and clonal programs delivering large quantities of improved planting stock, resulting in substantial gains in plantation productivity. A recent meeting in Bangkok, Thailand, sponsored by the Australian Centre for International Agricultural Research (ACIAR) and attended by lead scientists from national agencies charged with forest genetic research, documented the domestication status of Australian species in Asian countries. This information is summarised in Table 1 below.

### Eucalyptus and Acacia breeding programs in some Asian countries.

It can be seen that countries such as China, India, Indonesia, Thailand and Vietnam are welladvanced in overall domestication of Australian species. Forest plantation companies have now established sophisticated tree improvement programs to support large scale industrial plantings - Acacia mangium, A. crassicarpa and E. pellita in Indonesia and the programs to develop hybrid eucalypt clones in China are good examples. Genetically improved planting stock (relative to the best wild introductions) comprises a rapidly growing percentage of new plantations. In southern India, for example, seedling seed orchards established in the mid 1990s (Varghese et al. 2000) already provide about 20 kg of improved *E. camaldulensis* and *E. tereticornis* seed per year, sufficient to establish more than 2,000 ha of plantations. The breeding populations of these species established in southern India have also yielded a new series of highly productive clones for clonal forestry, and form a genetic base for hybrid breeding. Growth of the orchard seed in genetic gain trials is superior to that of local commercial seed sources (Mohan Varghese, pers. comm. 2004).

### Table 1. Status of tree domestication programs in Asian countries

	China	India	Indonesia	Laos	Malaysia	Pakistan	Philippmes	Sri lanka	Thailand	Vietnam
Key species identified for major planting regions	123	123	x	12	1.2	1	1.2	1	123	1234
Superior provenances of key species identified	123	123	x	12	12	1	12	1	123	124
SPAs based on best provenances	123	123	x	1	(2)	(1)	12	(1)	123	124
now delivering seed			1.01							
Progeny trials of key species established	12	123	x		2	1	12	1	12	12
SSOs yielding seed	x	123	x			(1)	1.2	(1)	1.2	(1, 2)
Functioning national or regional tree seed centres		ж					No. 11.		X	5.000
CSOs based on index-selected material established	2	3								12
Clonal forestry operational with key species	13	(x)	2		-2		-1		1	12
Outgrower schemes for farmers to use clones	?	1							1	2
Clonal forestry with interspecific hybrids	1	(12)							13	2
2nd -generation breeding population (progeny trials)		3.6 - 5.6	2						1	1
Well-documented genetic improvement strategies	1,2	123	2		(2)		(1)	1	1	(12)
Wood quality incorporated into improvement objectives	(1, 2)							(1)	(1)	(1 2)
Controlled pollination used for key species/hybrids	1	(1)	12		(2)				1	12
Genetic gain trials testing improved seed/clones established	(1)	12					12	1	1	12

SPA = seed production area, SSO = seedling seed orchard, CSO = clonal seed orchard, 1 = Eucalyptus, 2 = Acacta, 3 = Casuarina, 4 = Melaleuca x = all genera, 1 in cell of table = operational in this country, (1), etc. = impact not yet major, blank cell = not operational in this country

In China, which now has over 1.5 M hectares of eucalypt plantations, new plantings are delivering yields of around 20 m3 ha-1 year-1, almost three times that achieved with previously-used species and silviculture (Van Bueren 2004). The development of high-yielding trees has been at least partly responsible for the rapid expansion in planting area, and it was concluded that the eucalypt research and development supported by ACIAR and implemented by Chinese research institutes in partnership with Australian forest research agencies has almost certainly made a considerable contribution to improving the living standards of rural people in southern China. In Vietnam, the establishment of over 130,000 hectares of highly productive clonal plantations of the acacia hybrid A. mangium x auriculiformis is an outstanding achievement, considering that research on tropical acacias commenced in that country only in the late 1980s (Le Dinh Kha 2001; van Bueren 2005, in press).

### References

Evans, J. and Turnbull, J.W. (2004). Plantation Forestry in the Tropics. The role, silviculture and use of planted forests for industrial, social, environmental and agroforestry purposes. Oxford University Press.

- Harwood, C., Ha Huy Thinh, Tran Ho Quang, Butcher P.A. and Williams E.R. (2004). The effect of inbreeding on the early growth of *A. mangium* in Vietnam. Silvae Genetica 53:65-69.
- Le Dinh Kha (2001). Studies on the use of natural hybrids between *Acacia mangium* and *Acacia auriculiformis* in Vietnam. Agricultural Publishing House, Hanoi.
- Midgley, S.J. and Turnbull, J.W. (2003). Domestication and use of Australian acacias: case studies of five important species. Australian Systematic Botany 16: 89-102.
- Smith, S.E.; Read, D.J. 2008. Mycorrhizal Symbiosis (Edit 3). Academic Press, Oxford.
- Van Bueren, M. (2004). Eucalypt Tree Improvement in China. Impact Assessment Series Report No. 30. Australian Centre for International Agricultural Research, Canberra.
- Van Bueren, M. (2005). Acacia hybrids in Vietnam. Impact Assessment of ACIARfunded project FST/1986/030. Australian Centre for International Agricultural Research, Canberra (in press).
- Varghese, M; Nicodemus, A; Nagarajan, B; Sasidharan, K.R; Siddappa; Bennet, S.S.R. and Subramanian, K. (2000). Seedling Seed Orchards for Breeding Tropical Trees. Institute of Forest Genetics and Tree Breeding, Coimbatore, India.

### Appendix 3. Lists of arbuscular mycorrhizal plants suitable for windbreaks around truffières and unsuitable ectomycorrhizal plants.

There are several web sites that have lists of the types of mycorrhizas that are formed by various species of plants. Some good ones are:

www.ffp.csiro.au/research/mycorrhiza/ozplants.html#define

www.horticulturalalliance.com/Plant Species and Type of Mycorrhizae.asp

www.mycorrhiza.org/EXPERTflat.PDF

www.nifg.org.uk/ecto.htm#Which%20trees

www.tandjenterprises.com/BioVam Plant List.htm

Table 1 is a short list of a few plants that form arbuscular mycorrhizas (AM or VAM) that can be grown near to a truffière. Incidentally with the exception of native beeches, manuka and kanaka almost all New Zealand natives form AM mycorrhizas. Table 2 is a list of some of the trees that form ectomycorrhizas. These harbour fungi that can compete with truffle fungi. Truffières should not be planted close to these and these trees should not be included in living windbreaks adjacent to a truffière. Compilation © Truffles & Mushrooms Consulting Ltd, 2006.

Common name	Botanical name	Plant family
		*
Akeake	Dodonaea viscosa	Sapindaceae,
Akiraho	Olearia paniculata	Asteraceae
Almond	Prunus dulcis	Rosaceae
Apple	Malus	Rosaceae
Apricot	Prunus armeniaca	Rosaceae
Angelica tree	Aralia	Araliaceae
Ash	Fraxinus	Oleaceae
Avocado	Persea americana	Lauraceae
Bamboo	Bambusa	Pooideae
Banana	Musa	Musaceae
Barberry	Berberis	Berberidaceae
Bayberry	Myrica	Myricaceae
Black locust	Robinia	Fabaceae
Blackberry	Rubus eubatus	Rosaceae
Box elder	Acer negundo	Aceraceae
Broadleaf	Griselinia	Griseliniaceae
Boxwood	Buxus	Buxaceae
Buckeye	Aesculus	Hippocastanaceae
Burning bush	Euonymus	Celastraceae
Сасао	Theobroma cacao	Sterculiaceae
Camellia	Camellia	Theaceae
Catalpa	Catalpa	Bignoniaceae
Cherry	Prunus avium	Rosaceae
Chinaberry	Melia azedarach	Meliaceae
Coral tree	Erythrina indica	Fabaceae
Crabapple	Malus	Rosaceae
Cryptomeria	Cryptomeria japonica	Taxodiaceae
Cucumber tree	Magnolia acuminata	Magnoliaceae
	-	-

 Table 1. Some arbuscular mycorrhizal plant species

Dogwood Fig Flax, New Zealand Fuschia Gingko Gorse Grapes Hackberry Hibiscus Holly Horse chestnut Juniper Kamahi Karamu Kauri Korokia Kowhai Lacebark Lawson cypress Lemonwood Leyland cypress Macrocarpa Magnolia Mahoe Maples Marbleleaf Mulberry Olive Palms Papaya Paulownia Peach Pear Persimmon Plum Podocarp Pohutukawa Privet Rain tree Rata Redwood, coastal Redwood, giant Ribbonwood Rowan Sycamore Tree-of-heaven Tulip tree Viburnum Yew

Cornus Ficus carica Phormium tenax Fuchsia Ginkgo biloba Ulex europaeus Vitis Celtis Hibiscus rosa-sinensis llex Aesculus Juniperus Weinmannia racemosa Coprosma robusta Agathis Corokia buddleoides Sophora spp. Hoheria populnea Chamaecyparis lawsoniana Pittosporum X Cupressocyparis leylandii Cupressus macrocarpa Maanolia Melicytus ramiflorus Acer Carpodetus serratus Morus Olea europaea Cycad Carica papaya Paulownia Prunus persica Pyrus communis Diospyros Prunus Podocarpus Metrosideros excelsior Liaustrum Koelreuteria elegans Metrosideros Sequoia sempervirens Sequoiadendron giganteum Plagianthus betulinus Sorbus Acer Alianthus altissima Liriodendron Viburnum Taxus spp

Cornaceae Moraceae Agavaceae Onagraceae Ginkgoaceae Fabaceae Vitaceae Ulmaceae Malvaceae Aquifoliaceae Hippocastanaceae Cupressaceae Cunoniaceae Rubiaceae Araucariaceae Cornaceae Papilionaceae Malvaceae Cupressaceae Pittosporaceae Cupressaceae Cupressaceae Magnoliaceae Violaceae Aceraceae Carpodetaceae Moraceae Oleaceae Cycadaceae Cariceae Paulowniaceae Rosaceae Rosaceae Ebenaceae Rosaceae Podocarpaceae Myrtaceae Oleaceae Sapindaceae Myrtaceae Taxodiaceae Taxodiaceae Malvaceae Rosaceae Aceraceae Simaroubaceae Magnoliaceae Caprifoliaceae Taxaceae

Common name	Botanical name	Plant family
Alder	Alnus	Betulaceae
Strawberry tree	Arbutus	Ericaceae
Aspen	Populus *	Salicaceae
Beech	Fagus	Fagaceae
Birch	Betula	Betulaceae
Cedars	Cedrus	Pinaceae
Chestnut	Castanea	Fagaceae
Cherry, bird	Prunus padus	Rosaceae
Cherry, dwarf	Prunus cerasus	Rosaceae
Cherry, wild	Prunus avium	Rosaceae
Douglas fir	Pseudotsuga menziesii	Pinaceae
Eucalyptus	Eucalyptus *	Myrtaceae
Fir	Abies	Pinaceae
Hawthorn	Crataegus	Rosaceae
Hazels	Corylus	Betulaceae
Hemlocks	Tsuga	Pinaceae
Hickory	Carya	Juglandaceae
Hornbeam	Carpinus	Betulaceae
Ironwood	Casuarina	Casuarinaceae
Kanuka	Kunzea ericoides *	Myrtaceae
Larch	Larix	Pinaceae
Lime	Tilia	Tiliaceae
Manuka	Leptospermum scoparium *	Myrtaceae
Oak	Quercus	Fagaceae
Pine	Pinus	Pinaceae
Poplar	Populus *	Salicaceae
Redbud	Cercis canadensis	Fagaceae
Rock rose	Helianthemum	Cistaceae
She-oak	Casuarina *	Casuarinaceae
Spruce	Picea	Pinaceae
Walnut	Juglans	Juglandaceae
White leaved rock rose	Cistus	Cistaceae
Wild service tree	Sorbus torminalis	Rosaceae
Wild pear	Pyrus pyraster	Rosaceae
Willows	Salix *	Salicaceae

Table 2. Some ectomycorrhizal plants (\* may also form arbuscular mycorrhizas).

## Appendix 4 Gilmore's 1958 paper on Douglas fir

Gilmore, J.W. 1958. Chlorosis of Douglas-fir. *New Zealand journal of forestry* 7: 94-106. The full article can be downloaded free of charge from: <u>http://www.nzjf.org/free issues/NZJF07 5 1958/35E128E8-C36C-4432-8296-</u> <u>4E60B097564A.pdf</u>

### CHLOROSIS OF DOUGLAS FIR

### J. W. GILMOUR\*

### Summary

Chlorosis followed by stagnation of up to 80% of the newly established Douglas fir at Akatore, Berwick, and Herbert State Forests is described. Field investigations indicated that this condition was caused by the poor development of a particular type of mycorrhiza in the heavy clay soils occurring in these forests and in Milton nursery. Only stands established with Milton raised seedlings have been severely affected. Interim results from planting trials showed that Tapanui seedlings and Milton seedlings treated with duff in the field, were far superior to untreated Milton seedlings in transplantability and survival. Lack of mycorrhizal development in Milton nursery appeared to be due to the absence of proper inoculation, certain unfavourable nursery practices and possibly periodic anaerobic soil conditions.

### INTRODUCTION

The development of a chlorotic moribund condition in young Douglas fir (*Pseudotsuga taxifolia* (Poiret) Britton) has been alarmingly evident in the establishment of a number of plantations in the South Island of New Zealand.

In 1939, at Golden Downs State Forest, early chlorosis was reported by Forest Ranger R. E. Lawrence. He believed that this condition was caused by the absence of all the appropriate mycorrhizal fungi in certain nurseries. He also saw similar symptoms in newly established Douglas fir grown at Ashley State Forest in 1940. Here it was supposed to have been corrected by the addition of duff collected from under established stands of Douglas fir at Hanmer. Unfortunately his ideas and observations were not adequately recorded or investigated at the time.

In 1954 a similar chlorotic condition of Douglas fir was reported from Berwick, Herbert and Akatore State Forests, near Dunedin in the South Island.

All areas of this species established since 1949 in these forests, using seedlings raised in Milton nursery, showed many sickly yellow, stagnating trees scattered at random among apparently healthy fast growing trees. The purpose of this paper is to describe this early chlorotic moribund condition of Douglas fir in newly established areas, to discuss its probable cause and remedy, and to present interim results of two field trials.

\* Forest Mycologist, Forest Research Institute, Rotorua.

### Appendix 5. A review of older papers on growth responses to arbuscular mycorrhizal inocula

Reprint of: Hall, I.R. 1988. Potential for exploiting vesicular arbuscular mycorrhizas in agriculture. *In*: Biotechnology in Agriculture, Ed A. Mizrahi, Advances in Biotechnological Processes 9: ARL, New York, 141-174. See, in particular pages 142 and 152 of the reprint for typical examples of growth responses to inoculation by arbuscular mycorrhizal fungi.

Biotechnology in Agriculture, pages 141–174 © 1988 Alan R. Liss, Inc.

### Potential for Exploiting Vesicular-Arbuscular Mycorrhizas in Agriculture

### I.R. Hall

Invermay Agricultural Centre, Ministry of Agriculture and Fisheries, Private Bag, Mosgiel, New Zealand



I.	Pot Experiments	144
II.		144
	A. Field-Sown Crops and Pastures	145
	1. Soils With Low VAM Inoculum Potentials	146
	2. Pastures	148
	3. Field-Sown Crops	150
	B. Transplanted Crops-Seedlings Raised in "Sterile"	
	Media	150
	C. Transplanted Crops—Seedlings Raised in Unsterile	
	Soils	154
	D. Persistence of Responses to VAM Inocula	155
	E. Failures of VAM Inocula to Produce Growth Responses	157
III.	Selection of VAM Fungi	158
IV.	Inocula and Inoculum Production	160
V.	Conclusions and Future Research	161
	A. Field-Sown Crops and Pastures	162
	B. Transplanted Crops	162

Vesicular-arbuscular mycorrhizas (VAM) can improve plant growth by stimulating the uptake of nutrients, especially phosphorus (Fig. 1) [43, 97,168], suppressing the detrimental effects of root pathogens [18,35,36,78] (Table I) and possibly by having beneficial effects on plant hydration (see Table XV:ii for references). However, the beneficial effects isolates and species of VAM fungi have on plant growth can vary [4,5,6,50,58,61,

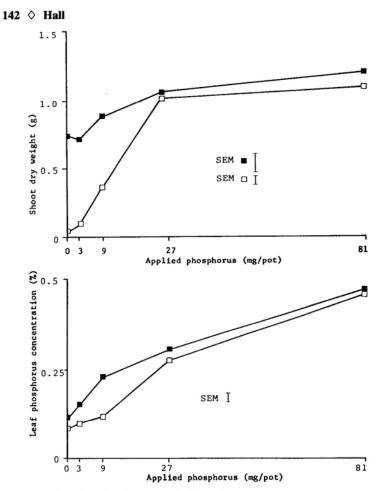


Fig. 1. Effect of a mixed inoculum of *Glomus fasciculatum* and *Gigaspora margarita* on Grasslands Huia white clover (*Trifolium repens* L.) growth in a phosphorus-deficient steamed soil in a greenhouse pot experiment. □, uninoculated; ■, inoculated [from 86].

62,74,118,125,131,133,163,166,185,203,223]. This plus the demonstration that some soils contain few or no VAM fungi, or are populated by VAM fungi less effective than those which can be introduced (Table II; see sections I and II.A for references) has attracted the attention of applied research workers. This paper reviews this applied research and discusses the possi-

### Mycorrhizas in Agriculture 👌 143

TABLE I. Effect of a Mixed VAM Inoculum, *Meloidogyne hapla* Chitwood and Applied Phosphate on Shoot Dry Weight of Wairau Alfalfa (*Medicago sativa* L.) and Number of Nematodes Per Gram of Root [From 78—VAM and Nematodes Added at Transplanting]

Inocului	Added phosphorus (kg P/ha)				
VAM	Nematodes	0	8	30	120
Shoot dry weight					
(g-square-root transformed	ed)				
_	_	4.24	4.69	9.27	13.71
+	-	10.95	10.77	12.77	17.44
-	+	3.16	3.46	5.83	11.49
+	+	11.31	9.70	13.82	16.73
			LSD (5	%) 1.08	
Nematodes/g fresh weight					
of root (square-root transfe	ormed)				
_	+	44.72	37.42	46.90	44.72
+	+	14.14	14.14	28.28	24.49
			LSD (59	6) <9.14	

TABLE II. Effect of Two VAM Inocula on Soybean [*Glycine max* (L.) Merrill cv. Tainon 4] Seed Yield (g/pot) Grown for 84 Days in Four Lowland Subtropical Soils in the Greenhouse [From 230: Experiment 1]

		Sc	oil	
Inoculum	Taichung	Pingtung	Changhua	Tainan
Glomus fragile	4.7	8.9	6.5	4.9
G. fasciculatum	4.2	10.0	6.9	5.3
None	3.9	7.5	4.8	3.7
		LSD (5	%) 0.8	

bilities and practicalities of exploiting VAM symbiosis in agriculture. It has therefore been written more from an agriculturalist's point of view than a mycologist's, and readers who would prefer a different emphasis are referred to Harley and Smith [97], papers in the book edited by Powell and Bagyaraj [184], and papers by Mosse [157] and Smith and Gianinazzi-Pearson [211].\*

\*This chapter was prepared before the 7th North American Conference on Mycorrhizas. There are a number of papers presented in the Proceedings which are relevant to this review.

### 144 🛇 Hall

### I. POT EXPERIMENTS

Pot experiments in sterilized soil have proved valuable by providing much useful information, for example, on the role VAM play in the mineral nutrition (Fig. 1) [8,43] and carbon economy [98,220] of plants, and by demonstrating apparent differences in the effectiveness of VAM fungi (Table II; see above for references). Partial or complete soil sterilization, however, can change its nutrient status and structure [116,142,160,195], as well as removing some or all of the microbiota [30,160], while VAM fungi appear to be adapted to such specific soil conditions. The results of experiments in sterilized soils which purport to show that a soil's indigenous VAM fungi differed in effectiveness from others with which it was compared [e.g., 175,180] are therefore questionable because the indigenous fungi may no longer be well adapted to the changed soil conditions. The same criticisms do not apply to similar greenhouse pot experiments which used unsterile soils containing their normal complement of VAM fungi [2,38,91,135,156, 176,230]. However, these experiments too are open to question. For example, Young and co-workers' [230] (Table II) data could be interpreted as showing that both Glomus fragile (Berk. & Broome) Trappe & Gerd. and G. fasciculatum (Thaxter sensu Gerd.) Gerd. & Trappe were superior VAM fungi to the indigenous ones in the four soils. It is conceivable, however, that the inoculum potential of the four soils may have been naturally low or depressed by prolonged storage (see section II.A.1). This could have resulted in the delayed onset and benefits of infection in the controls, which could have been particularly marked in relatively short-term experiments.

Another limitation of pot experiments is that greenhouse environments usually differ from those in the field. For example, water is not usually allowed to become limiting in greenhouse studies [cf. 32], but tolerance to drought may be the most important factor to which a VAM fungus may have to be adapted [3]. Plants raised in containers in the greenhouse and then placed in or on the soil surface in the field offer some compromise, but where the effects of VAM in agriculture are under study there is no substitution for field experiments conducted using standard agricultural practices and with soil and climatic conditions, etc., as close as possible to those to which a crop/pasture is normally exposed.

### **II. FIELD EXPERIMENTS**

Despite all the work that has been done on VAM over the past two decades regrettably only a limited amount has been directly aimed at exploiting the

### Mycorrhizas in Agriculture $\diamond$ 145

symbiosis in agriculture and relatively few researchers have attempted field experiments. There are a number of reasons for this omission:

- There are only a limited number of establishments where VAM research is being conducted which have the facilities and expertise for conducting field experiments.
- Ph.D. and M.Sc. supervisors are unwilling to let their students conduct risky field investigations and have therefore steered them towards greenhouse and laboratory work.
- Many institutions involved in VAM research would find the cost of extensive field experiments prohibitive. For example, I estimate that the current cost of my own series of field experiments and preliminary experiments [89,90] would be in excess of \$200,000.
- Much VAM research is conducted simply to further our scientific understanding of the symbiosis, and commercial values have little relevance.

### A. Field-Sown Crops and Pastures

In some pot and field experiments dealing with normally field-sown crop and pasture species, a comparison of the effectiveness of indigenous and introduced VAM fungi was made by transplanting from the glasshouse to the field uninoculated seedlings (controls) or seedlings inoculated with an "elite" strain of a VAM fungus and then comparing subsequent plant growth [17,101,105,113,115,123,124,197]. Such experiments have two inherent errors:

1. Plants inoculated before transplanting would benefit from mycorrhizas for the period from inoculation to transplanting, while the uninoculated controls would not. For example, in Khan's [123,124] experiments this time advantage was from 18% to 20% of the total experimental period and in Islam and colleagues' [112] from 20% to 43%. At transplanting this advantage may not have been apparent, but by the end of the experiment it would have at least contributed to significant differences in treatments.

2. Work by Hall [83] suggests that as uninoculated seedlings get older they respond to VAM infection more slowly, and hence the controls would have been further disadvantaged.

In other experiments using pre-inoculated transplant techniques these criticisms were overcome by inoculating the controls with a culture of the indigenous fungi from the soil into which the seedlings were later to be transplanted [e.g., 176,178,179]. However, even in these experiments

### 146 🛇 Hall

TABLE III. Effect on Plant Height (Square-Root Transformed) of Inoculating Pelletted Field Grown Lotus pedunculatus Cav. cv. Grasslands Maku With Glomus fasciculatum [From 88]

	Applied P (kg/ha)		
Inoculum	10	50	
Non-VAM-infested pellet	2.28	2.81	
VAM-infested pellet	2.95	3.52	
	LSD (5	%) 0.34	

competition among the indigenous VAM fungi, the soil flora and fauna, and the inoculant fungus develops only after transplanting. All the phases of growth and competition that an inoculant VAM fungus might otherwise have encountered from the initiation of hyphal growth from a resting propagule, growth through the soil to a root, and the formation of pre-infecting structures followed by infection are bypassed [3]. Also, transplanting infected seedlings to inoculate field-sown crops and pastures with VAM fungi is not a practical technique (see section IV), and consequently the results of experiments which employed these techniques for normally field-sown crops and pastures must be interpreted with some caution.

Two field techniques which have been used to investigate the effects of VAM on the growth of crops in the field are comparing the growth of plants in unfumigated soil with that in fumigated soil [171,222,229], and removing the indigenous fungi with soil fumigation followed by re-inoculation of half of the plots [33,34,115,117,192,201]. However, in the former the beneficial (removal of pathogens and release of nutrients) and detrimental (e.g., bromine residues) effects of fumigation can be confounded, with the loss of the potential benefits of VAM fungi [also see 229]. In addition, neither type of experiment can determine whether inoculant fungi were any more effective than the indigenous ones under normal soil conditions. To study this it is necessary to conduct field experiments in which normal agronomic practices have been followed and, preferably, inocula applied using techniques which could be adapted to agriculture.

**1. Soils with low VAM inoculum potentials.** Subsoils, eroded soils, fumigated soils, and mine spoils can contain low VAM fungal populations [10,71,82,93,116,153,189,191,225]. It also seems likely that those VAM fungi which are present in these soils would have been derived from miscellaneous accidental natural introductions and therefore may not be those best suited to the conditions. The beneficial effects of VAM inocula on plant growth demonstrated in Hall's [89] (Table III) experiment on an eroded soil, Haas and co-workers' [82] on a methyl bromide fumigated soil,

### Mycorrhizas in Agriculture $\diamondsuit$ 147

TABLE IV. Effect of *Glomus macrocarpum* and Fertilizer Phosphorus on Yield and VAM Infection of Potato (*Solanum tuberosum* L.) Growing in the Field in a Fallowed Soil [From 28]

	Triple superphosphate application (kg/ha)	Tuber yield (t/ha)	VAM infection in July (%)
Inoculated with G. macrocarpum	0	8.07	24.3
	481	9.62	2.6
Not inoculated	0	6.72	4.6
	481	10.37	1.6
		<1.54	<19.7
		LSD (5%)	

TABLE V. Effect of VAM Inocula on Mean Shoot Dry Weights (g/m Row; Loge Transformed) of Lucerne cv. European, Onion (*Allium cepa* L. cv. Ailsa Craig) and Barley (*Hordeum vulgare* L. cv. Ark Royal) Grown in Unsterile Field Soil [From 167]

	Сгор		
Inoculum	Lucerne	Onion	Barley
Glomus mosseae + other VAM fungi	0.858	-0.139	2.178
Glomus c. caledonium	2.145	0.972	2.213
None	0.031	-1.663	1.665
		LSD (5%) 0.748	

Swaminathan and Verma's [216] on Phagu reclaimed terrace soil, and Hashim-Chulan [99] and Lambert and Cole's [138] on mine spoils were therefore not unexpected. In Hall's [88] experiment the soil was also very deficient in phosphorus and had a very high phosphorus sorbing capacity; and the host plant, *Lotus pedunculatus* Cav. cv. Grasslands Maku, was one known to be reliant on the formation of VAM for vigorous growth in phosphorus-deficient soils [93,181]. Similarly, the experiments of Haas et al. [82] on *Capsicum* (bell pepper) were conducted in a very high phosphorus sorbing soil which had been fumigated to control pepper collapse disease and therefore contained a low VAM fungal density.

The fallowed soil used by Black and Tinker [28] in their study on potatoes was also clearly deficient in VAM fungi, as evidenced by the low infection levels in the uninoculated plots (Table IV). This accounted for the observed responses to inoculation in the absence of applied phosphorus. Similarly in Owusu-Bennoah and Mosse's [167] experiment (Table V), even though by the end of the experiment infection levels were high in the uninoculated controls, the responses to inoculation were surprisingly large, suggesting that the previously fallowed soil either was deficient in VAM fungi or was populated by relatively ineffective species. Also, the response to inoculation

### 148 ◊ Hall

						45 d after ino	
Inocula	Shoot dry wt/ plant(g)	Grain yield/ 1.2 m <sup>2</sup> plot(g)	Shoot N content (mg)	Shoot P content (mg)	Nodule dry wt/ plant(g)	VAM infection level(%)	VAM spores/ 50ml soil
Rhizobium alone	2.83	85.0	93.4	11.3	0.24	65	226
Rhizobium + G.fasciculatum	4.65	100.7	198.1	26.6	0.41	82	274
LSD(5%)	<1.82	>15.73	<104.7	<15.38	< 0.17	na	<48

TABLE VI. Effect of *Glomus fasciculatum* Inoculum on Soybean (cv. Hardee) Growing in a Fallowed Soil [From 19]

na = not analyzed

TABLE VII. Response of Field Grown Subterranean Clover (*Trifolium subterraneum* L. cv. Seaton Park) to Inoculation With *Glomus fasciculatum* [From 9—Site 2, Harvest 1]

	Individual plant weight	Total infection
Inoculum	(g)	(%)
None	0.24	10
G.fasciculatum	0.42	42
LSD(5%)	<0.08	<10

(Table VI) produced in soybean [19] and in barley [179] in fallowed soils could have been due to a low VAM fungal density.

2. Pastures. The primary aim in the experiments of Abbott et al. [9] was not to determine if growth could be stimulated by introducing more effective strains of VAM fungi but to investigate the possibility of establishing inoculant fungi in soils which were already well populated by indigenous VAM fungi. Two inoculant fungi, *Glomus fasciculatum* and *G. monosporum* Gerd. & Trappe, were compared at four experimental sites chosen on the basis of the infectivity of their indigenous VAM fungi. The soils ranged from severely phosphorus deficient to well fertilized and not responsive to phosphorus. The *G. monosporum* inoculum failed, but *G. fasciculatum* did establish and raise infection levels at two sites. At the less fertile of these two sites this increase in infection level was accompanied by a transitory growth response at early harvests (Table VII).

Other experiments conducted by Azcon-Aguilar and Barea [16], Hall [90], Hayman [102,103], Newbould and Rangeley [162], and Rangeley et al. [188] were designed specifically to determine if pasture growth could be

TABLE VIII. Effect of VAM Inoculation on the Yield of Grasslands Huia White Clover (kg Dry Matter/ha) in an Acidic Brown Earth [From 188]

Inoculum	Applied	P(kg/ha)
	0	40
None	1,070	841
Glomus etunicatum	598	1,930
	LSD (5	5%) 572

TABLE IX. Effect of VAM Inocula on Pasture Dry Matter Yields (t/ha) on a Soil With 15 µg Olsen Available P/ml Meaned Over Four Levels of Applied P [From 90: Experiment 3]

Inoculum	Y	ear 1		Year 3
	Harvest 1	Harvest 2+3	Year 2	
Glomus mosseae	0.80	1.12	6.32	6.15
Glomus macrocarpum	0.91	1.16	6.08	6.01
Glomus tenue + G. pallidum	0.93	1.14	5.78	5.92
None	0.92	1.02	5.56	5.59
5% LSD	0.10	0.07	0.35	0.40

stimulated by inoculant VAM fungi. The soils on which their experiments were conducted ranged from very infertile hill country soils to high-fertility alluvial flats. In some of the experiments, rate of applied phosphorus was a treatment factor and some were carried on for more than 1 yr. The most widely used inoculant fungus was Glomus mosseae (Nicol. & Gerd.) Gerd. & Trappe, but a number of others were also employed. Proportionately the largest responses to inoculation were detected in the less fertile soils (Tables VIII, IX). For example, in Rangeley and co-workers' [188] (Table VIII) experiment on an acidic brown earth in Roxburghshire, United Kingdom, clover yields were doubled (ca. 1,000 kg dry matter/ha), providing 40 kg/ha phosphorus was also applied, while in Hall's experiment on a high-fertility alluvial soil [90: experiment 4], the maximum increase was only 5% (640 kg dry matter/ha). On this highly fertile soil, responses to inoculation occurred in the only year there was also a response to fertilizer phosphorus. Similarly, in an experiment on another fertile site which was accidentally top-dressed with about 50 kg/ha phosphorus on two occasions, no response to phosphorus or inoculation could be detected (Hall, unpublished data). A reduced response to VAM inocula with increasing soil phosphorus levels is in keeping with the results of VAM/phosphorus response curve pot experiments (Fig. 1) [1,29,86,181]. Even so, the tissue phosphorus levels at which responses

### 150 🛇 Hall

TABLE X. Effect of Applied Phosphorus and *Glomus mosseae* Inoculation on Growth and Seed Yield of Broad Bean (*Vicia faba* L.) Grown in Buried Cylinders in the Field [From 136 With Site Used as the Replication Factor]

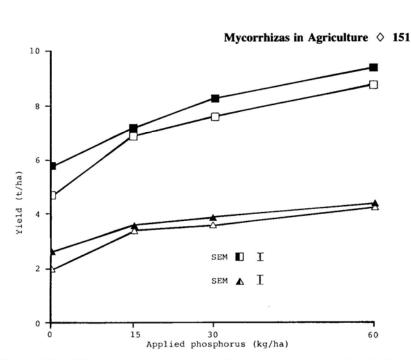
	Applied phosphorus (µg P/g soil)				
Inoculum	0	Medium (5.5 to 9)	High (11 to 18)		
Shoot dry weight (g/cylir	nder at 8 weeks)				
Glomus mosseae	17.3	21.4	22.5		
None	13.6	20.4	18.8		
		LSD(5%) (ino	LSD(5%) (inoculum) 2.67		
		LSD(5%) (phosphorus) 3.27			
Seed dry weight (g/cylind	der at harvest)				
Glomus mosseae	8.3	14.0	16.3		
None	6.2	10.8	12.4		
		LSD(5%) (ino	culum) 2.64		
		LSD(5%) (phos	sphous) 3.23		

occurred on Hall's [90: experiment 4] most fertile site were very high (0.4%), indicating that the beneficial effects of the inoculant VAM fungi may not have been restricted to merely utilizing fertilizer phosphorus more efficiently.

**3. Field-sown crops.** Field inoculation experiments on field-sown crops on apparently normal agricultural soils have been conducted on soybean [*Glycine max* (L.) Merr. [63,137], cereals [33,34,39,187], faba beans [136], onions [183], and cotton [190]. In these experiments, maximum responses to inoculation were up to 35% (Table X) [136], but in none of these experiments had there been any preselection of fungi likely to produce the maximum growth responses under the conditions of the experiments. Had this been done, it is conceivable that the responses to inoculation would have been greater. In those experiments where rates of phosphorus had been applied, proportional responses to inoculation generally decreased with increasing level of applied phosphorus (Fig. 2).

### B. Transplanted Crops-Seedlings Raised in "Sterile" Media

Many horticultural crops and ornamental species are raised in fumigated or heat-treated soil or in essentially sterile soilless potting media. The principal reasons for this are that losses from pests and pathogens are reduced and plant growth rates can be more predictable. Also, seedlings of some species can be raised aseptically using tissue culture techniques [228]. But the growth of plants in these media can be very poor owing to the detrimental effects heat and fumigants can have on VAM or the absence of VAM from

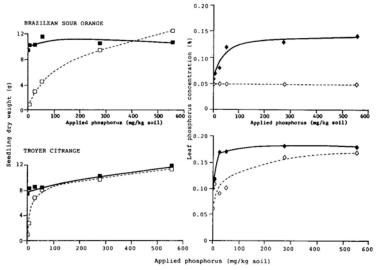


**Fig. 2.** Effect of *Glomus mosseae* inoculum applied below the seed on spring wheat (*Triticum aestivum* L.) grain (triangles) and total (squares) yields.  $\Box \triangle$ , uninoculated;  $\blacksquare \triangle$ , inoculated [from 33].

soil-less potting mixes [144,148,170]. The problem can therefore be rectified either by inoculating with VAM fungi or relieving the limiting factor that VAM would normally help correct, for example, by the application of phosphorus. Some species in which poor growth in media devoid of VAM fungi has been remedied either by inoculating with VAM fungi or by applying nutrients are—

- Apple [65,108,172]
- Avocado [146]
- Bell pepper [130]
- Cassava [109]
- Citrus [77,147]
- Grapes [151]
- Onions [212]
- Peach [141]
- Raspberry [154]





**Fig. 3.** Effect of *Glomus fasciculatum* inoculum and fertilizer phosphorus on seedling dry weight (squares) and percent phosphorus (diamonds) in leaves of Brazilean sour orange (*Citrus aurantium* L.) and Troyer citrange [*Poncirus trifoliata* (L.) Raf. X *Citrus sinensis* (L.) Osbeck] growing in phosphorus-deficient (4.6  $\mu$ g/g bicarbonate extractable) autoclaved soil.  $\Box \diamond$ , uninoculated;  $\blacksquare \blacklozenge$ , inoculated [from 149].

- Tamarillo [42]
- Forest species and ornamentals [13,23,27,45,46,120,127,129,143, 182,215]

For some plant and soil combinations and where VAM normally stimulates phosphorus uptake, the amount of phosphorus which has to be applied to nonmycorrhizal plants in order to get them to grow as well as mycorrhizal ones can be very large. For example, when Brazilian sour orange was grown in a low-fertility soil (4.6  $\mu$ g available phosphorus/ml soil) approximately 8 t/ha of single superphosphate had to be applied to uninoculated plants to stimulate growth and tissue phosphorus concentrations to the level of unfertilized inoculated ones (Fig. 3) [149]. Similarly, Howeler et al. [109], working on cassava, found that nonmycorrhizal plants had to be fertilized with 1,600 kg phosphorus/ha for their growth rate to reach that of mycorrhizal plants receiving no additional phosphorus. But it should be realized that these are extreme examples resulting from the use of hosts highly dependent on VAM and soils very deficient in available phosphorus.

#### Mycorrhizas in Agriculture $\diamond$ 153

		Soil				
	VAM inoculum	Okanogan loam	Taunton fine silty loam	Magallan fine sandy loam	Chelan gravelly sandy loam	Esquatzel silt loam
Extractable phosphorus						
(µg/g soil)		1.6	11.5	12.2	19.4	60.6
pH		6.0	7.8	6.2	6.4	7.3
Applied phosphorus (mg P/						
kg soil) <sup>a</sup>						
0	-	0.6	0.4	0.7	0.5	3.9
	+	1.6	2.7	1.0	1.5	3.9
50	_	3.2	1.4	2.1	1.9	3.8
	+	3.5	3.6	2.0	2.1	4.1
LSD(5%)		0.08	0.09	0.5	0.07	>0.3

TABLE XI. Effect of *Glomus mosseae* and Applied Phosphorus on the Shoot Dry Weight of Apple (*Malus domestica* Borkh.) Seedlings Grown in Fumigated Soils [From 108]

<sup>a</sup>When calculated from the surface area of soil in the pots and assuming 1.6 kg soil/pot, 50 mg P/ kg soil is approximately equivalent to 72 kg P/ha.

In contrast, Hoepfner et al. [108] found that inoculating apple had no effect on growth in a very fertile soil without added phosphorus; and in relatively less fertile soils, inoculation had no significant beneficial effects when more than 70 kg/ha phosphorus was applied (Table XI).

Most of the studies in the above list were conducted in the nursery, and subsequent growth after transplanting either was not monitored or has not been reported. However, Barrows and Roncadori [23], Biermann and Linderman [27], Cooper [42], Cornet et al. [45], Menge et al. [146], Morandi et al. [154], and Plenchette et al. [172] showed that when inoculated and uninoculated seedlings of the same size were raised in sterile media and transplanted into soils containing a normal complement of VAM fungi, the inoculated seedlings had improved transplant survival and regrowth, and subsequently produced plants which were less variable than the uninoculated ones. As far as I am aware it has not been convincingly demonstrated why these benefits occurred. One possibility is that the mycorrhizal seedlings had been pre-inoculated with more effective endophytes than those present in the soil into which they were being transplanted. Another possibility is that as with pre-infected transplanted crops (see section II.C) the lag between transplanting and the establishment of VAM infections limited the growth of the nonmycorrhizal seedlings after transplanting. In contrast to these experiments, Snellgrove and Stribley [212] failed to detect any benefit on onion

### 154 $\diamond$ Hall

	VAM inoculum	At transplanting		At harvest	
Module type		Shoot fresh wt (mg)	Shoot phosphorus content (%)	Harvestable yield (t/ha—log <sub>10</sub> transformed)	Root length infected (%)
Commercial blocking compost	_	550	1.22	1.59	15
Modified low phosphorus compost	_	348	0.53	1.39	24
Modified low phosphorus compost	+	363	0.58	1.60	15
-				0.085 LSD(5%)	

TABLE XII. Effects of Pre-Inoculating With VAM on Peat Module Raised Onions (cv. Balstora) Transplanted to the Field With a Soil Containing 31  $\mu g/g$  Bicarbonate-Extractable Phosphorus [From 212—Without Dazomet Treatments]

yields from inoculation prior to transplanting into a field soil where water but not phosphorus was limiting (Table XII). Unfortunately, in order to ensure that the inoculated seedlings were well infected they used a potting mix for these seedlings which was less fertile than the commercial potting mix the controls were raised in. Consequently, at transplanting the inoculated seedlings were smaller and had much lower shoot phosphorus concentrations than the controls. The inoculated seedlings were therefore disadvantaged when transplanted to the field, and conceivably this could have affected their final yields.

### C. Transplanted Crops—Seedlings Raised in Unsterile Soils

In developing countries, where labor is relatively cheap, seedlings of crops which might otherwise be field-sown can be raised in nurseries and then transplanted to the field after a previous crop has been harvested. The advantages of this are that the length of time a crop is growing in the field is reduced, as is the gap between one crop and the next, more crops can be harvested per year, and food production per unit area is increased. In these regions the soils are often particularly low in available phosphorus [22,198], but the cost of fertilizer is relatively high, which restricts its use. Crops are therefore often grown in soils containing inadequate phosphorus for maximum growth and VAM make a major contribution to their phosphorus nutrition. Simply by broadcasting 1.25 kg inoculum/m<sup>2</sup> of pre-selected VAM fungi over the surface of nursery beds at sowing prior to transplanting to the field, Bagyaraj and Sreeramulu [20] (Table XIII), Govinda Rao et al. [72], and Sreeramulu and Bagyaraj [213] (Table XIII) have obtained increased

#### Mycorrhizas in Agriculture $\diamondsuit$ 155

		Applied P (kg P/ha)			
	Inoculum	0	37.5	75	
Fruit yield (kg/4.05m <sup>2</sup> )					
Site 1 <sup>a</sup>	None	1.23	1.30	1.81	
	G. fasciculum	1.33	1.56	_	
	G. albidum	1.76	2.14		
		LSD (5%):P 0.14	Inoculum 0.22		
Site 2 <sup>b</sup>	None	0.27	0.37	0.43	
	G. fasciculatum	0.40	0.52		
	G. albidum	0.38	0.42	_	
		LSD (5%):P 0.036	Inoculum 0.057		
Infection level (	(%)				
Site 1 <sup>a</sup> No	None	71	75	80	
	G. fasciculatum	77	91		
	G. albidum	100	100		
		LSD (5%):P 5.89	Inoculum 9.31		
Site 2 <sup>b</sup>	None	66	80	80	
	G. fasciculatum	100	100	_	
	G. albidum	89	97		
		LSD (5%):P 5.71	Inoculum 9.03		

TABLE XIII. Effect of Preinoculating Chilli (Capsicum annum L.) Transplants With Glomus fasciculatum and G. albidum on Fruit Yield and VAM Infection Level in Two Soils [From 20,213]

<sup>a</sup>Site 1 was at Chikkaballapur with a red sandy soil, pH 6.0, 6µg/g of NH<sub>4</sub>F + HCl extractable phosphorus. The chilli cultivar was Jwala. bSite 2 was at Rattinhalli with a black clay soil, pH 7.2, and  $12 \mu g/g$  of NH<sub>4</sub>F + HCl extractable

phosphorus. The chilli cultivar was Byadigi.

yields of chilli and finger millet. Bagyaraj and Sreeramulu [20] and Sreeramulu and Bagyaraj [213] (Table XIII) also found that Glomus fasciculatum was superior at one site, while G. albidum Walker and Rhodes was superior at another. Unfortunately, different host cultivars were used at the two sites, and consequently it is not possible to distinguish whether these differences in fungal effectiveness were due to adaption of the fungi to soil conditions or host cultivar, both of which are known to influence responses to VAM inoculation (Table XIV).

### D. Persistence of Responses to VAM Inocula

In soils naturally containing no VAM fungi or VAM fungi less effective than those which can be introduced, a response to inoculation could be expected to persist indefinitely provided the fungi in the inocula were well adapted to the soil and host, and were able to compete [227] with the

### 156 ◊ Hall

TABLE XIV. Factors Shown to Play a Differential Role in Determining the Effectiveness of Individual Inoculant VAM Fungi

- ii) Ability to compete with other VAM fungi [11,49,52,177,194,227].
- iii) Temperature [52,203,209,221].
- iv) Adaption to soil [25,73,74,121,139,155,165,174,204,213].
- v) Adaption of fungus to host (or vice versa) [25,49,51,53,68,79,80,97,129,134,163].
- vi) Resistance to heavy metals [69,70].
- vii) Soil aeration [196].
- viii) Susceptibility to organisms parasitic on VAM fungi [18,132,194,207,217].
- ix) Ability to counteract the effects of pathogens of the host [18,54,55,202].

### TABLE XV. Some Factors Which May Affect the Effectiveness of Individual Inoculant VAM Fungi

- i) Ability to stimulate uptake of nutrients other than P [4,43,44,97,126].
- ii) Ability to stimulate uptake of soil water [12,14,43,52,75,96,97,110,161,206,214].
- iii) Ability to produce plant growth regulators [21,43].
- iv) Dependency of host on VAM formation [15,24,26,31,76,87,94,128,134,140,149, 150,171,173].

indigenous soil microbiota. However, if a soil's natural inoculum potential was low, for example, perhaps by precropping with a nonmycorrhizal species [but see 164] such as a brassica [66] and the indigenous VAM fungi were as effective as those in the inocula, inoculation would merely produce a transitory increase in infection level. The size of the growth response would then be determined by the length of the delay between germination and the establishment of good infections in uninoculated plants compared with inoculated ones.

Hall [89] has argued that where there have been relatively recent major changes to vegetation and soils perhaps it is to be expected that the indigenous VAM fungi may no longer be those which are best suited to the new conditions. But in VAM field and pot experiments in unsterile soil it is not even necessary to have to assume that this situation preexisted, as the soil conditions and/or host species were often changed at the start of the experiments. If these changes were relatively transitory—for example, the effects of a single application of lime on pH—then responses to inoculation might also be transitory. Indeed, some pot experiments on unsterile soil do appear to demonstrate that responses to inoculation decrease with time (Fig. 4) [47,89,186,198]. However, the sizes of the responses to inoculation Hall [89] and Powell and Daniel [186] detected at early harvests were very large (Fig. 4), while at later harvests the responses to inoculation fell to much more

i) Soil P status [89,204,205,218].

### Mycorrhizas in Agriculture $\diamond$ 157

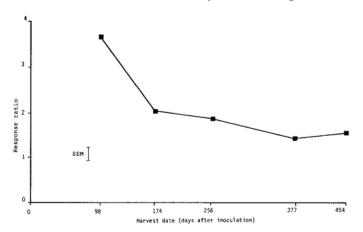


Fig. 4. VAM response ratios (means of eight different inocula and three levels of applied phosphorus—2.2, 6.6, and 19.8 mg P/pot) of Grasslands Huia white clover growing in unsterile phosphorus-deficient soil cores with five sequential harvests [from 89].

modest levels on a par with those later detected in the field [90]. Consequently, the extrapolation to the field of the fall in response to inoculation with time detected in pot experiments must be regarded as questionable. Furthermore in some of Hall's [90] (unpublished data) pastoral field experiments, responses to inoculation continued for more than 3 yr, which suggests that if there is likely to be a loss of response with time, in the field its onset is not rapid.

### E. Failures of VAM Inocula to Produce Growth Responses

Within their experiments on poor soils, Rangeley et al. [188] (Table VIII) and Hall [90: experiments 1 and 2 in the second year] detected responses to inoculation only if phosphorus was applied. Indeed, in one of Rangeley et al.'s experiments, *Glomus etunicatum* Becker and Gerd. actually depressed growth unless 40 kg phosphorus/ha was also applied (Table IX). As both Hall's and Rangeley and colleagues' most effective fungi originated from relatively fertile soils, it is conceivable that their endophytes were not adapted to functioning symbiotically in soils with a very low phosphorus status. Early attempts to stimulate clover growth in the field by Hall (unpublished data) also failed because the isolate of *G. fasciculatum* used was no more effective than the indigenous fungi at a low level of available soil phosphorus. Jensen's [119] and Ross and Harper's [193] failure to detect

### 158 🛇 Hall

responses in unsterile soil could also have been because the inocula were either not effective or no more effective than the indigenous ones. Indeed, in both Jensen's and Ross and Harper's studies, the inocula contained fungi derived from the experimental sites, and apparently no attempt had been made to select for effectiveness. There are, however, many reasons-other than that the inoculant fungi were no more effective than the indigenous ones-that responses to inoculant fungi may not be detected. For example, Bolan et al. [29] and Pairunan et al. [169] detected little or no response to inoculation in subterranean clover at very low levels of available soil phosphorus as well as at very high levels. Similarly, Black and Tinker [28] (Table IV) probably failed to get a response to inoculation in their plus-phosphorus treatment because this raised the soil phosphorus status to a level where VAM had no beneficial effects (Fig. 1). Newbould and Rangeley [162] also failed to get a response to inoculation on a brown earth. But they had poor nodulation of their clovers, and as nitrogen was probably the principal factor limiting growth, it would have masked any beneficial effects a more effective VAM fungus may have had on plant phosphorus uptake.

### **III. SELECTION OF VAM FUNGI**

An excellent discussion of the selection of VAM fungi for possible use in agriculture has been published by Abbott and Robson [3], and consequently I have tended to restrict my comments to those papers which have appeared since their paper was written in 1980.

The variations in VAM fungal effectiveness may be due to differences in the ratio of hyphae a fungus produces in the soil to the amount of mycelium in the root which supports it [3,74,200]. Abbott and Robson [6] also speculated that the distribution of hyphae in the soil and a number of other factors [4] may also be important. Whatever the reasons for these differences it is known that a variety of factors can or might modify the subsequent effectiveness of a VAM fungus and may have to be taken into account when selecting VAM fungi for a specific purpose. For example, pH can affect the germination of VAM fungal spores, hyphal growth, and the effectiveness of endophytes [7,58,79,81,106,122,135,208,219,224]. Other factors known to, or which might, have similar effects are listed in Table XIV and XV along with references to pertinent papers.

Govinda Rao et al. [72], Gianinazzi-Pearson et al. [67], Hall [89], Powell [180], and Schubert and Hayman [204], for example, have outlined procedures for comparing the effectiveness of VAM fungi. Govinda Rao and co-workers' [72] technique was designed specifically to select fungi for the pre-inoculation of transplanted crops raised in unsterile soils (section II.C).

### Mycorrhizas in Agriculture $\diamondsuit$ 159

Seedlings were first raised in unsterile nursery soils containing a normal complement of indigenous mycorrhizal fungi to which either VAM cultures on guinea grass (*Panicum maximum* Jacq.) or a similar amount of an uninfected grass root and soil mixture had been added. Once infections had developed, the seedlings were transplanted to experimental field plots and plant growth monitored. This technique follows precisely the procedures used by farmers in India and therefore cannot be criticized.

The selection of fungi using pre-inoculation transplant techniques, however, is probably of little value for normally field-sown crops and pastures as the ability of the fungi to survive in inocula suitable for field use has not been taken into account-a criticism which can also be made of the experiments of Gianinazzi-Pearson et al. [67], Hall [89], and Schubert and Hayman [204]. These experiments can also be faulted because fungi were screened in greenhouse pot experiments and consequently all the criticisms of pot experiments outlined in section I apply. Unfortunately Schubert and Hayman [204] also compared VAM effectiveness in sterile soil, which ignores the ability of the fungi to function with a competing soil flora. Gianinazzi-Pearson and co-workers' [67] techniques can also be criticized because they used sievings of field soils as the VAM inocula instead of pure cultures. They may therefore have estimated the confounded beneficial effects of the VAM fungi and deleterious components in the inocula [41,89,199]. Most of these faults are, however, avoided in the technique devised by Powell [180]. In this, VAM fungi were first isolated from unsterile soil by baiting [85,91] with sterile perennial ryegrass (Lolium perenne L.) seedlings. The seedlings were then transplanted into sterile soil, and the ability of the endophytes to stimulate growth was compared by weighing harvested herbage. Those fungi which stimulated growth most were then evaluated in several unsterile soils in a shadehouse and in the field. Unfortunately his field comparisons involved inappropriate pre-inoculated transplant techniques. However, in his shadehouse study, soils infested with Glomus fasciculatum, or the initial fungal selections or an uninfested control soil were each made into pellets containing two white clover seeds. These were then sown onto a number of unsterile soils in pots; and after 13 wk, plant growth was measured and the effects of the VAM fungi compared. This is an approach which has much to recommend it. The inoculant fungi were introduced into the soil in soil pellets which may have some practical value (section IV), and once the seedling has passed through the pellet the inoculant fungus has to compete with the indigenous VAM fungi and soil flora and fauna before establishing an infection.

It is conceivable that some fungi with potentially desirable characteristics such as a superior ability to persist in the soil [3] may have been discarded

### 160 🛇 Hall

during Powell's initial selection, but he has argued (personal communication) that this is a risk one might have to take to reduce the number of fungi being further assessed to a manageable level. The effectiveness of VAM fungi can vary with soil phosphorus level (Table II), and hence screening of VAM fungi should be conducted with several levels of applied phosphorus [e.g., 72,89] instead of the one level Powell used [180]. Powell's experiments could also have been extended to screen for ability to counteract the deterimental effects of pathogens and various other factors listed in Tables XIV and XV. Obviously experiments incorporating these additional factors would be very large and quite unmanageable unless confounded designs or resolvable balanced incomplete blocking designs were employed [40].

Daft and Hogarth [49] showed that inocula containing more than one endophyte gave more consistent results than those containing a single species. They therefore suggested mixtures of VAM fungi be used for field inoculations. But there would be no value in including a species in a mixed inoculum which had no redeeming features, and therefore screening would still have to be carried out to eliminate these. Moreover, as competition between VAM can occur [11,177,227] careful consideration would have to be given to the composition of mixed inocula to avoid the inclusion of one which might oust the others.

### **IV. INOCULA AND INOCULUM PRODUCTION**

A number of pot investigations have shown that inoculant VAM fungi can spread through VAM fungus infested soil at 300 to >1,000 mm per year [11,159,177]. Also Jakobsen [115] has detected a rate of spread of 300 mm in 96 days through fumigated soil in the field. If similar rates of spread for inoculant VAM fungi can be demonstrated through unsterilized field soils, then it should be possible to reduce the amount of pelleted whole soil inoculum to just a few tens of kilograms per hectare [90]. However, lighter and possibly more potent inocula such as mass-produced spores [152] or those produced using the nutrient film technique [59,60,145,158], root organ cultures [37], in expanded clay [56] or peat cultures (Mosse, personal communication) [226] might prove more attractive than whole soil for field use.

In most field experiments conducted to date the inoculum was whole soil containing VAM spores, hyphae, and infected roots (see ref 145 for a review of pot culture methods for the production of inocula). In some cases it was pelletized using clay binding agents [90,95,103] which made it more convenient to apply, and by placing it in the seeding furrows, i.e., in the immediate vicinity of the seed, made it more effective than broadcast

#### Mycorrhizas in Agriculture $\diamond$ 161

inoculum [104]. VAM have also been successfully introduced into soils by inoculating seed or seedlings with fresh or lyophilized VAM fungal spores [64,100], fresh roots [e.g., 84,89], dried whole inocula [137], lyophilized roots [48], and by fluid-drilling soil sievings or homogenized spores, hyphae, and roots [57,63,104].

The first roots of VAM hosts which have relatively small seeds containing limited quantities of phosphorus are quickly infected by VAM fungi [e.g., 210]. However, species with relatively large seeds can contain considerable stores of phosphorus, which seems to make their seedling roots uninfectable and hence inoculation is more successful if the inoculum is placed a few centimeters below the seed (e.g., soybean, corn, sorghum [114]; peach [141]; citrus—Menge, personal communication).

Some VAM fungi can be adversely affected by other microorganisms (see Table XIV: viii for references), and obviously it is important that inocula should be free of such hyperparasites. But perhaps even more importantly it should be ensured that inocula produced for commercial purposes are free of oragnisms pathogenic to the host; and to achieve this it may be necessary to go to considerable lengths [145,150]. Commercially produced inocula must also maintain their integrity and not be subject to drift in their effectiveness [47] or to contamination with other, perhaps less desirable VAM fungi [3,85].

### V. CONCLUSIONS AND FUTURE RESEARCH

Research funding bodies are often populated by individuals who are not scientists themselves but who have specialist skills in other directions. To extract money from these bodies against competition it is sometimes necessary to make a case outlining the most favorable outcome of a research program. Unfortunately, when this is written by an overenthusiastic researcher or similarly modified by a well-meaning head of a department, it can lead to more optimism than is really justified. I can think of one example at least where this has occurred and which resulted in a suggestion that farmers would be using VAM inocula by the end of the decade-a prediction made in 1977! The result was predictable: a loss of confidence in the research, a withdrawal of funding, and the collapse of the research program. Of the papers which have been published on VAM, those which deal with field applications are very much in the minority. Far more, however, expound the potentials for exploiting the symbiosis either in their introductions or discussions, and I believe that this too along with spectacular responses in greenhouse pot experiments has added to perhaps unjustified optimism.

### 162 👌 Hall

### A. Field-Sown Crops and Pastures

Whether VAM technology will ever be used in the production of field-sown crops and pastures will depend on the economics of employing it as compared with, for example, stimulating growth with fertilizers. But in past field experiments (see section II.A) the primary consideration was to gauge the effects inoculant fungi had on growth. Whether the method of inoculation was economically justifiable or had any agronomic value was of secondary interest. All that really mattered was that the host plant had as good a chance as possible of picking up the inoculant fungus and that the experiment did not founder for want of inoculum potential. The levels of inocula applied in the experiments were therefore very high, generally in the range 0.8 t/ha [111] to 25 t/ha [9] although 100 t/ha was used by Lambert and Cole [138], all of which were well beyond what could be considered practical. Consequently, before an economic appraisal of the value of inoculating field-sown crops and pastures with VAM inocula can be made, more information is needed on the minimum quantity of inocula that has to be applied and the most cost-effective way of producing it. Additional work is also required on identifying very effective endophytes, the soil/host combinations to which they are best suited, and how long responses to inoculation are likely to last. Of these, I think the most important is our inability to produce large quantities of cheap, reliable inocula, for without this, research on the effects of inoculating field-sown crops and pastures becomes little more than a stimulating academic exercise. Dehne and Backhaus's [56] technique of growing inocula inside expanded clay in pot cultures and the peat cultures of Warner et al. [226] appear to be suited to commercial use. However, I believe that the production of large quantities of inocula in pure axenic culture [107] is the only way that inocula will become cheap enough to be employed as rhizobial inocula are currently used in agriculture.

### **B. Transplanted Crops**

From the work of Bagyaraj and co-workers (see section II.C) and, for example, the research on citrus (see section III.B) there can be little doubt that VAM inocula can produce worthwhile and economic growth responses for those transplanted species which are raised in unsterile or sterile soil in nurseries, are transplanted into relatively phosphorus-deficient soils, and where the cost of phosphatic fertilizers is a severe economic constraint. At the other extreme, where VAM have no detectable effects other than with the phosphorus nutrition of a crop and the cost of phosphatic fertilizer is negligible compared with the value of the crop [212], VAM can be ignored. Between these two ends of the scale—where either the cost of fertilizer phosphorus is an important consideration or where VAM have some beneficial effect, other than with the phosphorus nutrition of a crop, which cannot otherwise be achieved cheaply—is an area where there is insufficient information at present to predict the future importance of VAM. Clearly this is an area which requires an additional research input.

### ACKNOWLEDGMENTS

I wish to thank Invermay's long-suffering typists and my colleagues for their helpful comments during the preparation of this review. I am also grateful to the Miss E. L. Hallaby Trust for financial assistance. It should be noted that the reference list is not exhaustive, and the absence of a paper does not necessarily indicate that it is inferior to another which is cited.

I am grateful to those who allowed me to use their copyrighted published material, including especially the following: Academic Press Inc. (Tables V, VI, VIII), Agricultural Institute of Canada (Table X), CSIRO Editorial and Publishing Unit (Table VII), Cambridge University Press (Table IX; Fig. 2, 4), DSIR Science Information Publishing Centre (Table III; Fig. 1), Journal of the American Society for Horticultural Science (Table XI), Zeitschrift fur Angewandte Botanik (part of section II.A.2) [92], Journal of Nematology (Table I), Martinus Nijhoff (Tables II, XII), Nature (Table IV), and the Soil Science Society of America (Fig. 3).

### REFERENCES

- Abbott LK, Robson AD: Growth stimulation of subterranean clover with vesiculararbuscular mycorrhiza. Aust J Agric Res 28:639, 1977.
- Abbott LK, Robson AD: Growth of subterranean clover in relation to the formation of endomycorrhizas by introduced and indigenous fungi in a field soil. New Phytol 81:575, 1978.
- 3. Abbott LK, Robson AD: The role of vesicular-arbuscular mycorrhizal fungi in agriculture and the selection of fungi for inoculation. Aust J Agric Res 33:389, 1982.
- Abbott LK, Robson AD: The effect of mycorrhizae on plant growth. In Powell CLI, Bagyaraj DJ (eds): "VA Mycorrhizas." Boca Ration: CRC Press, 1984, p 113.
- Abbott LK, Robson AD: Colonization of the root system of subterranean clover by three species of vesicular-arbuscular mycorrhizal fungi. New Phytol 96:275, 1984.
- Abbott LK, Robson AD: Formation of external hyphae in soil by four species of vesicular-arbuscular mycorrhizal fungi. New Phytol 99:245, 1985.
- Abbott LK, Robson AD: The effect of soil pH on the formation of VA mycorrhizas by two species of *Glomus*. Aust J Soil Res 23:253, 1985.
- Abbott LK, Robson AD, Deboer G: The effect of phosphorus on the formation of hyphae in soil by the vesicular-arbuscular mycorrhizal fungus *Glomus fasciculatum*. New Phytol 97:437, 1984.

164 🛇 Hall

- Abbott LK, Robson AD, Hall IR: Introduction of vesicular-arbuscular mycorrhizal fungi into agricultural soils. Aust J Agric Res 34:741, 1983.
- Aldon EF: Endomycorrhizae enhance shrub growth and survival on mine spoils. In Wright RA (ed): "The Reclamation of Disturbed Arid Lands." Albuquerque: University of New Mexico Press, 1978, p 174.
- Aldwell FEB, Hall IR: Monitoring the spread of *Glomus mosseae* through soil infested with *Acaulospora laevis* using serological and morphological techniques. Trans Br Mycol Soc 87:131, 1986.
- Allen MF: Influence of vesicular-arbuscular mycorrhizae on water movement through Bouteloua gracilis (H.B.K.) Lag. ex Steud. New Phytol 91:191, 1982.
- Ames RN, Linderman RG: The growth of easter lily Lillium longiflorum as influenced by VAM fungi, Fusarium oxysporum, and fertility level. Can J Bot 56:2773, 1978.
- Auge RM, Schekel KA, Wample RL: Greater leaf conductance of well watered VA mycorrhizal rose plants is not related to phosphorus nutrition. New Phytol 103:107, 1986.
- Azcon R, Ocampo JA: Factors affecting the vesicular-arbuscular infection and mycorrhizal dependancy of thirteen wheat cultivars. New Phytol 87:677, 1981.
- Azcon-Aguilar C, Barea JM: Field inoculation of *Medicago sativa* with vesiculararbuscular mycorrhiza and *Rhizobium meliloti* in phosphate fixing agricultural soil. Soil Biol Biochem 13:19, 1981.
- 17. Azcon-G de Aguilar C, Azcon R, Barea JM: Endomycorrhizal fungi and *Rhizobium* as biological fertilisers for *Medicago sativa* in normal cultivation. Nature 279:325, 1979.
- Bagyaraj DJ: Biological interactions with VA mycorrhizal fungi. In Powell CLI, Bagyaraj DJ (eds): "VA Mycorrhizas." Boca Raton: CRC Press, 1984, p 131.
- Bagyaraj DJ, Manjunath A, Patil RB: Interaction between a vesicular-arbuscular mycorrhiza and *Rhizobium* and their effects on soybean in the field. New Phytol 82:141, 1979.
- Bagyaraj DJ, Sreeramulu KR: Preinoculation with VA mycorrhiza improves growth and yield of chilli transplanted in the field and saves phosphatic fertilizer. Pl Soil 69:375, 1982.
- Barea JM, Azcon-Aguilar C: Production of plant growth-regulating substances by the vesicular-arbuscular mycorrhizal fungus *Glomus mosseae*. Appl Environ Microbiol 43:810, 1982.
- Barnard RO, Folscher WJ: Nutrient interactions in acid tropical soil. Trop Agric (Trinidad) 57:333, 1980.
- 23. Barrows JB, Roncadori RW: Endomycorrhizal synthesis by Gigaspora margarita in poinsettia. Mycologia 69:1173, 1977.
- Bertheau Y, Gianinazzi-Pearson V, Gianinazzi S: Dévelopment et expression de l'association endomycorhizienne chez le ble. I—Mise en évidence d'un effect variétal. Ann Amelior Plant 30:67, 1980.
- Bethlenfalvay GJ, Ulrich JM, Brown MS: Plant responses to mycorrhizal fungi: Host, endophyte and soil effects. Soil Sci Soc Am J 49:1164, 1982.
- 26. Bhattarai ID, Mishra RR: Study on the vesicular-arbuscular mycorrhiza of three cultivars of potato (Solanum tuberosum L.) P1 Soil 79:299, 1984.
- 27. Biermann BJ, Linderman RG: Increased geranium growth using pretransplant inoculation with a mycorrhizal fungus. J Am Soc Hort Sci 108:972, 1983.
- Black RLB, Tinker PB: Interactious between effects of vesicular-arbuscular mycorrhiza and fertiliser phosphorus on yield of potatoes in the field. Nature 267:510, 1977.

### Mycorrhizas in Agriculture 💠 165

- Bolan NS, Robson AD, Barrow NJ: Plant and soil factors including mycorrhizal infection causing sigmoidal response of plants to applied phosphorus. Pl Soil 73:187, 1983.
- Bowen GD, Rovira AD: The influence of microorganisms on root growth and metabolism. In Wittington WJ (ed): "Root Growth." London: Butterworths, 1969, p 170.
- Brown RW, Schultz RC, Kormanik PP: Response of vesicular-arbuscular endomycorrhizal sweetgum seedlings to three nitrogen fertilizers. For Sci 27:413, 1981.
- Busse MD, Ellis JR: Vesicular-arbuscular mycorrhizal (Glomus fasciculatum) influence on soybean drought tolerance in high phosphorus soil. Can J Bot 63:2290, 1985.
- 33. Buwalda JG, Stribley DP, Tinker PB: Effects of vesicular-arbuscular mycorrhizal infection in first, second and third cereal crops. J Agric Sci 105:631, 1985.
- 34. Buwalda JG, Stribley DP, Tinker PB: Vesicular-arbuscular mycorrhizae of winter and spring cereals. J Agric Sci 105:649, 1985.
- Caron M, Fortin JA, Richard DC: Effect of Glomus intraradices on infection by Fusarium oxysporum f.sp. radicis lycopersici in tomatoes over a 12-week period. Can J Bot 64:552, 1986.
- Caron M, Fortin JA, Richard C: Effect of phosphorus concentration and *Glomus* intraradices on fusarium crown and root rot of tomatoes. Phytopathology 76:942, 1986.
- Carr JP, Hinkley MA, Jones MG: Mycorrhizal inoculum production. In "Rothamsted Experimental Station Report for 1982, Part 1." Harpenden: Rothamsted Experimental Station, 1983, p 166.
- Chulan-Hashim A, Ragu P: Growth response of *Theobroma cacao* L. seedlings to inoculation with vesicular-arbuscular mycorrhizal fungi. Pl Soil 96:279, 1986.
- Clarke C, Mosse B: Plant Growth responses to VAM. XII. Field inoculation responses of barley at two soil P levels. New Phytol 87:695, 1981.
- 40. Cochran WG, Cox GM: "Experimental Design," Ed 2. London: Wiley, 1957.
- 41. Cooper KM: Growth responses to the formation of endotrophic mycorrhizas in *Solanum*, *Leptospermum*, and New Zealand ferns. In Sanders FE, Mosse B, Tinker PB (eds): "Endomycorrhizas." London: Academic Press, 1975, p 391.
- 42. Cooper KM: The role of VA mycorrhizas in the development of a new commercial crop-tamarillo-in New Zealand. Proc 5th North Am Conf Mycorrhizae, Univ Laval Quebec:54(Abstr), 1981.
- Cooper KM: Physiology of VA mycorrhizal associations. In Powell CLI, Bagyaraj DJ (eds): "VA Mycorrhiza." Boca Raton: CRC Press, 1984, p 155.
- Cooper KM, Tinker PB: Translocation and transfer of nutrients in vesicular-arbuscular mycorrhizas II. Uptake and translocation of phosphorus, zinc and sulphur. New Phytol 81:43, 1978.
- 45. Cornet F, Diem HG, Dommergues YR: Effect de l'inoculation avec Glomus mosseae sur la croissance d'Acacia holosericea an pepiniére et apres transplantation sur le terrain. In Gianinazzi S, Gianinazzi-Pearson V, Trouvelot A (eds): "Mycorrhiza, an Integral Part of Plants: Biology and Prospects for Their Use." Paris: Institut National de la Recherche Agronomique, 1982, p 287.
- Crews CL, Johnson CR, Joiner JN: Benefits of mycorrhizae on growth and development of three woody ornamentals. Hort Sci 13:429, 1978.
- Crush JR: Changes in effectiveness of soil endomycorrhizal fungal populations during pasture development. NZ J Agric Res 21:683, 1978.
- 48. Crush JR, Pattison AC: Preliminary results on the production of vesicular-arbuscular

166 🛇 Hall

mycorrhizal inoculum by freeze drying. In Sanders FE, Mosse B, Tinker PB (eds): "Endomycorrhizas." London: Academic Press, 1975, p 483.

- 49. Daft MJ, Hogarth BG: Competitive interactions amongst four species of *Glomus* on maize and onion. Trans Br Mycol Soc 80:339, 1983.
- Daniels BA, McCool PM, Menge JA: Comparative inoculum potential of spores of six vesicular-arbuscular mycorrhizal fungi. New Phytol 89:385, 1981.
- 51. Daniels BA, Menge JA: Evaluation of the commercial potential of the vesiculararbuscular mycorrhizal fungus, *Glomus epigaeus*. New Phytol 87:345, 1981.
- Daniels-Hetrick BA: Ecology of VA mycorrhizal fungi. In Powell CLI, Bagyaraj DJ (eds): "VA Mycorrhizas." Boca Raton: CRC Press, 1984, p 35.
- Daniels-Hetrick BA, Bloom J: The influence of host plant on production and colonization ability of vesicular-arbuscular mycorrhizal spores. Mycologia 78:32, 1986.
- 54. Davis RM, Menge JA: *Phytophthora parasitica* inoculation and intensity of vesiculararbuscular mycorrhizae in citrus. New Phytol 87:705, 1981.
- 55. Dehne HW: Interaction between vesicular-arbuscular mycorrhizal fungi and plant pathogens. Phytopathology 72:1115, 1982.
- Dehne HW, Backhaus GF: The use of vesicular-arbuscular mycorrhizal fungi in plant production 1. Inoculum production. Pflanzenkr Pflanzenschutz 93:415, 1986.
- 57. Diem HG, Jung G, Mugnier J, Ganry F, Dommergues YR: Alginate-entrapped Glomus mosseae as an inoculant. In Fortin JA, Furlan V (eds): "Program and Abstracts of the Fifth North American Conference on Mycorrhizas." Quebec: Universite Laval, 1981, p 23.
- Dudeck AE, Schenck NC, Peacock CH: Influence of mycorrhizae on the growth of bahiagrass and centipedegrass. Soil Crop Sci Soc Fl Proc 43:137, 1984.
- Elmes RP, Hepper CM, Hayman DS, O'Shea J: The use of vesicular-arbuscular mycorrhizal roots grown by the nutrient film technique as inoculum for field sites. Ann Appl Biol 104:437, 1984.
- Elmes RP, Mosse B: Vesicular-arbuscular endomycorrhizal inoculum production. II. Experiments with maize (Zea mays) and other hosts in nutrient flow culture. Can J Bot 62:1531, 1984.
- Fairweather JV, Parbery DG: Effects of four vesicular-arbuscular mycorrhizal fungi on growth of tomato. Trans Br Mycol Soc 79:151, 1982.
- 62. Furlan V, Fortin JA, Plenchette C: Effects of different vesicular-arbuscular mycorrhizal fungi on growth of *Fraxinus americana*. Can J For Res 13:589, 1983.
- 63. Ganry YF, Diem HG, Dommergues YR: Effect of inoculation with *Glomus mosseae* on nitrogen fixation by field grown soy beans. Pl Soil 68:321, 1982.
- 64. Gaunt RE: Inoculation of vesicular-arbuscular mycorrhizal fungi on onion and tomato seeds. NZ J Bot 16:69, 1978.
- 65. Geddeda YI, Trappe JM, Stebbins RL: Effects of vesicular-arbuscular mycorrhizae and phosphorus on apple seedlings. J Am Soc Hort Sci 109:24, 1984.
- 66. Gerdemann JW: Vesicular-arbuscular mycorrhizae. In Torrey JG, Clarkson DT (eds): "The Development and Function of Roots." London: Academic Press, 1975, p 575.
- Gianinazzi-Pearson V, Gianinazzi S, Trouvelot A: Evaluation of the infectivity and effectiveness of indigenous vesicular-arbuscular fungal populations in some agricultural soils in Burgundy. Can J Bot 63:1521, 1985.
- Giovannetti M, Hepper CM: Vesicular-arbuscular mycorrhizal infection in *Hedysarum* coronarium and Onobrychis viciaefolia: Host-endophyte specificity. Soil Biol Biochem 17:899, 1985.

### Mycorrhizas in Agriculture $\diamond$ 167

- Gildon A, Tinker PB: A heavy metal tolerant strain of mycorrhizal fungus. Trans Br Mycol Soc 77:648, 1981.
- Gildon A, Tinker PB: Interactions of vesicular-arbuscular mycorrhizal infections and heavy metals in plants. I. The effects of heavy metals on the development of vesicular-arbuscular mycorrhizas. New Phytol 95:247, 1983.
- 71. Gould AB, Liberta AE: Effects of topsoil storage during surface mining on the viability of vesicular-arbuscular mycorrhiza. Mycologia 73:914, 1981.
- Govinda Rao YS, Bagyaraj DJ, Rai PV: Selection of an efficient vesicular-arbuscular mycorrhizal fungus for finger millet. 2. Screening under field conditions. Zentralbl Mikrobiol 138:415, 1983.
- Grace L: Changes in endophyte efficiency in different soils. In "Rothamsted Experimental Station Report for 1982, Part 1." Harpenden: Rothamsted Experimental Station, 1983, p 218.
- Graham JH, Linderman RG, Menge JA: Development of external hyphae by different isolates of mycorrhizal Glomus spp. in relation to root colonization and growth of troyer citrange. New Phytol 91:183, 1982.
- Graham JH, Syvertsen JP: Influence of vesicular-arbuscular mycorrhiza on the hydraulic conductivity of roots of two citrus root stocks. New Phytol 97:277, 1984.
- Graham JH, Syvertsen JP: Host determinants of mycorrhizal dependency of citrus rootstock seedlings. New Phytol 101:667, 1985.
- Graham JH, Timmer LW: Vesicular-arbuscular mycorrhizal development and growth response of rough lemon in soil and soilless media: Effect of phosphorus source. J Am Soc Hort Sci 109:118, 1984.
- Grandison GS, Cooper KM: Interaction of Vesicular-arbuscular mycorrhizae and cultivars of alfalfa susceptible and resistant to *Meloidogyne hapla*. J Nematol 18:141, 1986.
- Graw D: The influence of soil pH on the efficiency of vesicular-arbuscular mycorrhiza. New Phytol 82:687, 1979.
- Graw D, Moawad M, Rehm S: Untersuchungen zur Wirts- und Wirkungsspezifitat der VA-Mykorrhiza. Acker Pflanzenbau 148:85, 1979.
- Green NE, Graham SO, Schenck NC: The influence of pH on the germination of vesicular-arbuscular mycorrhizal spores. Mycologia 68:929, 1976.
- Haas JH, Bar-Yosef B, Krikun J, Barak R, Markovitz T, Kramer S. Vesicular-arbuscular mycorrhizal fungus infestation and phosphorus fertigation to overcome pepper stunting after methyl bromide fumigation. Agron J 79:905, 1987.
- Hall IR: Endomycorrhizas of Metrosideos umbellata and Weinmannia racemosa. NZ J Bot 13:463, 1975.
- Hall IR: Response of Coprosma robusta to different forms of endomycorrhizal inoculum. Trans Br Mycol Soc 67:409, 1976.
- Hall IR: Species and mycorrhizal infections of New Zealand Endogonaceae. Trans Br Mycol Soc 68:341, 1977.
- Hall IR: Effect of endomycorrhizas on the competitive ability of white clover. NZ J Agric Res 21:509, 1978.
- Hall IR: Effect of vesicular-arbuscular mycorrhizas on two varieties of maize and one of sweetcorn. NZ J Agric Res 21:517, 1978b.
- Hall IR: Growth of Lotus pedunculatus Cav. in an eroded soil containing soil pellets infested with endomycorrhizal fungi. NZ J Agric Res 23:103, 1980.
- Hall IR: Effect of inoculant endomycorrhizal fungi on white clover growth in soil cores. J Agric Sci 102:719, 1984.

### 168 ◊ Hall

- Hall IR: Field trials assessing the effect of inoculating agricultural soils with endomycorrhizal fungi. J Agric Sci 102:725, 1984.
- Hall IR: Taxonomy of VA mycorrhizal fungi. In Powell CLI, Bagyaraj DJ (eds): "VA Mycorrhizas." Boca Raton: CRC Press, 1984, p 57.
- Hall IR: A review of VA mycorrhizal growth responses to pastures. Angew Bot 61:127, 1987.
- 93. Hall IR, Armstrong P: The effect of vesicular-arbuscular mycorrhizas on growth of white clover, lotus and ryegrass in some eroded soils. NZ J Agric Res 22:479, 1979.
- 94. Hall IR, Johnstone PD, Dolby R: Interactions between endomycorrhizas and soil nitrogen and phosphorus on the growth of ryegrass. New Phytol 97:447, 1984.
- 95. Hall IR, Kelson A: An improved technique for the production of endomycorrhizal infested soil pellets. NZ J Agric Res 24:221, 1981.
- Hardie K, Leyton L: The influence of vesicular-arbuscular mycorrhiza on growth and water relations of red clover. I. In phosphate deficient soil. New Phytol 89:599, 1981.
- 97. Harley JL, Smith SE: "Mycorrhizal Symbiosis." London: Academic Press, 1983.
- 98. Harris D, Pacovsky, Paul EA: Carbon economy of soybean--Rhizobium-Glomus associations. New Phytol 101:427, 1985.
- Hashim-Chulan A: "The Vesicular-Arbuscular (VA) Endophyte and Its Implications to Malaysian Agriculture." PhD Thesis, Universiti Kebangsaan Malaysia, Bangi, Malaysia, 1986.
- Hattingh MJ, Gerdemann JW: Inoculation of Brazilian sour orange seed with endomycorrhizal fungus. Phytopathology 65:1013, 1975.
- Hayman DS: Mycorrhizal effects on white clover in relation to hill land improvement. Agric Res Counc Res Rev 3:82, 1977.
- 102. Hayman DS: White clover in Welsh hill grasslands. In "Rothamsted Experimental Station Report for 1982, Part 1." Harpenden: Rothamsted Experimental Station, 1983, p 215.
- 103. Hayman DS: Improved establishment of white clover in hill grasslands by inoculation with mycorrhizal fungi. In Thomson DJ (ed): "Forage Legumes." Occasional Symposium 16. Hurley: British Grassland Society, 1984, p 44.
- Hayman DS, Morris EJ, Page RJ: Methods for inoculating field crops with mycorrhizal fungi. Ann Appl Biol 99:247, 1981.
- Hayman DS, Mosse: Improved growth of white clover in hill grasslands by mycorrhizal inoculation. Ann Appl Biol 93:141, 1979.
- 106. Hepper CM: Regulation of spore germination of the vesicular-arbuscular mycorrhizal fungus Acaulospora laevis by soil pH. Trans Br Mycol Soc 83:154, 1984.
- Hepper CM: Isolation and culture of VA mycorrhizal (VAM) fungi. In Powell CLI, Bagyaraj DJ (eds): "VA Mycorrhiza." Boca Raton: CRC Press, 1984, p 95.
- Hoepfner EF, Koch BL, Covey RP: Enhancement of growth and phosphorus concentrations in apple seedlings by vesicular-arbuscular mycorrhizae. J Am Soc Hort Sci 108:207, 1983.
- Howeler RH, Cadavid LF, Burckhardt E: Response of cassava to VA mycorrhizal inoculation and phosphorus application in greenhouse and field experiments. Pl Soil 69:327, 1982.
- Huang RS, Smith WK, Yost RS: Influence of vesicular-arbuscular mycorrhiza on growth, water relations, and leaf orientation in *Leucaena leucocephala* (Lam.) de Wit. New Phytol 99:229, 1985.
- 111. Islam R, Ayanaba A: Effect of seed inoculation and preinfecting cowpea (Vigna

#### Mycorrhizas in Agriculture $\diamond$ 169

unguiculata) with Glomus mosseae on growth and seed yields of the plants under field conditions. Pl Soil 61:341, 1981.

- 112. Islam R, Ayanaba A, Sanders FE: Respose to cowpea (Vigna unguiculata) to inoculation with VA mycorrhizal fungi and to rock phosphate fertilization in some unsterilized Nigerian soils. Pl Soil 54:107, 1980.
- 113. Iqbal SH, Qureshi KS: The effect of VAM associations on growth of sunflower (*Helianthus annuus* L.) under field conditions. Biologia 23:189, 1977.
- Jackson EJ, Franklin RE, Miller RH: Effects of vesicular-arbuscular mycorrhizae on growth and phosphorus content of three agronomic crops. Soil Sci Soc Am Proc 36:64, 1972.
- Jakobsen I: Vesicular-arbuscular mycorrhiza in field-grown crops. II. Effect of inoculation growth and nutrient uptake in barley at two phosphorus levels in fumigated soil. New Phytol 94:595, 1983.
- Jakobsen I, Andersen AJ: Vesicular-arbuscular mycorrhiza and growth in barley: Effects of irradiation and heating of soil. Soil Biol Biochem 14:171, 1982.
- 117. Jakobsen I, Jensen A: Influence of vesicular-arbuscular mycorrhiza and straw mulch on growth of barley. Pl Soil 62:157, 1981.
- 118. Jensen A: Influence of four vesicular-arbuscular mycorrhizal fungi on nutrient uptake and growth in barley. New Phytol 90:45, 1982.
- 119. Jensen A: The effect of indigenous vesicular-arbuscular mycorrhizal fungi on nutrient uptake and growth of barley in two Danish soils. Pl Soil 70:155, 1983.
- Johnson CR, Joiner JN, Crews CE: Effects of N, K, Mg on growth and leaf nutrient composition of three container grown woody ornamentals inoculated with mycorrhizae. J Am Soc Hort Sci 105:286, 1980.
- 121. Johnson PN: Mycorrhizal endogonaceae in a New Zealand forest. New Phytol 78:161, 1977.
- 122. Karagiannidis N, Khanaqa A, Moawad M: Influence of soil pH on the efficiency of vesicular-arbuscular mycorrhizas. In Fortin JA, Furlan V (eds): "Program and Abstracts of the Fifth North American Conference on Mycorrhizas." Quebec: Universite Laval, 1981, p 18.
- 123. Khan AG: The effect of vesicular-arbuscular mycorrhizal associations on growth of cereals. I. Effects of maize growth. New Phytol 71:613, 1972.
- 124. Khan AG: The effect of VAM associations on the growth of cereals. II. Effects on wheat growth. Ann Appl Biol 80:27, 1975.
- Khan AG: Growth responses of endomycorrhizal onions in unsterilized coal waste. New Phytol 87:363, 1981.
- 126. Killham K: Vesicular-arbuscular mycorrhizal mediation in trace and minor element uptake in perennial grasses: Relation to livestock herbage. In Fitter AH, Atkinson DA, Read DJ, Usher MB (eds): "Ecological Interactions in Soil: Plants, Microbes and Animals." Oxford: Blackwell, 1985, p 225.
- 127. Kormanik PP: Effect of phosphorus and vesicular-arbuscular mycorrhizae on growth and leaf retention of black walnut seedlings. Can J For Res 15:688, 1985.
- 128. Kormanik PP, Bryan WC, Schultz RC: Effects of three vesicular-arbuscular mycorrhizal fungi on sweetgum seedlings from nine mother trees. For Sci 27:327, 1981.
- Kormanik PP, Schultz RC, Bryan WC: The influence of vesicular-arbuscular mycorrhizae on the growth and development of eight hardwood tree species. For Sci 28:531, 1982.
- Krikun J, Haas JH, Bar-Yosef B. Use of VA mycorrhizal fungus inoculum in soils and semi-arid climates: A field study with bell pepper and transplants. Z Angew Bot 61:97, 1987.

170 🛇 Hall

- Krishna KR, Bagyaraj DJ: Growth and nutrient uptake of peanut inoculated with the mycorrhizal fungus *Glomus fasciculatum* compared with non-inoculated ones. Pl Soil 77:405, 1984.
- 132. Krishna KR, Balakrishna AN, Bagyaraj DJ: Interaction between a vesicular-arbuscular mycorrhizal fungus and *Streptomyces cinnamomeous* and their effects on finger millet. New Phytol 92:401, 1982.
- 133. Krishna KR, Dart PJ: Effect of mycorrhizal inoculation and soluble phosphorus fertilizer on growth and phosphorus uptake of pearl millet. Pl Soil 81:247, 1984.
- Krishna KR, Shetty KG, Dart PJ, Andrews DJ: Genotype dependent variation in mycorrhizal colonization and response to inoculation of pearl millet. Pl Soil 86:113, 1985.
- 135. Kucey RMN, Diab GES: Effects of lime, phosphorus, and addition of vesiculararbuscular (VA) mycorrhizal fungi on indigenous VA fungi and on growth of alfalfa in a moderately acidic soil. New Phytol 98:481, 1984.
- 136. Kucey RMN, Paul EA: Vesicular-arbuscular mycorrhizal spore population in various Saskatchewan soils and the effect of inoculation with *Glomus mosseae* on faba bean growth in greenhouse and field trials. Can J Soil Sci 63:87, 1983.
- 137. Kuo CG, Huang RS: Effect of vesicular-arbuscular mycorrhizae on the growth and yield of rice-stubble cultured soybeans. Pl Soil 64:325, 1982.
- Lambert DH, Cole H, Jr: Effects of mycorrhiza on establishment and performance of forage species in mine spoil. Agron J 72:257, 1980.
- 139. Lambert DH, Cole H, Jr, Baker DE: Adaptation of vesicular-arbuscular mycorrhizae to edaphic factors. New Phytol 85:513, 1980.
- 140. Lambert DH, Cole H, Jr, Baker DE: Variation in the response of alfalfa clones and cultivars to mycorrhizae and phosphorus. Crop Sci 20:615, 1980.
- LaRue JH, McClellan WD, Peacock WI: Mycorrhizal fungi and peach nursery nutrition. Calif Agric 29:6, 1975.
- Lopes AS, Wollum AG: Comparative effectives of methylbromide, propylene oxide, and autoclave sterilization on specific soil chemical characteristics. Turrialba 26:351, 1976.
- 143. Maronek DM, Hendrix JW, Kiernan J: Differential growth response to the mycorrhizal fungus *Glomus fasciculatus* of southern mognolia and Bar Harbor juniper grown in containers in composted hardwood bark-shale. J Am Soc Hort Sci 105:206, 1980.
- Menge JA: Effect of soil fumigants and fungicides on vesicular fungi. Phytopathology 72:1125, 1982.
- Menge JA: Inoculum production. In Powell CLI, Bagyaraj DJ (eds): "VA Mycorrhizas." Boca Raton: CRC Press, 1984, p 187.
- 146. Menge JA, Davis RM, Johnson ELV, Zentmyer GA: Mycorrhizal fungi increase growth and reduce transplant injury in avocado. Calif Agric 32:6, 1978.
- 147. Menge JA, Jarrell WM, Labanauskas CK, Ojala JC, Huszar EL, Johnson ELV, Sibert D: Predicting mycorrhizal dependency of Troyer citrange on *Glomus fasciculatus* in California citrus soils and nursery mixes. Soil Sci Soc Am Proc 46:762, 1982.
- 148. Menge JA, Johnson ELV, Minassian V: Effect of heat treatment and three pesticides upon the growth and reproduction of the mycorrhizal fungus *Glomus fasciculatus*. New Phytol 82:473, 1979.
- Menge JA, Labanauskus CK, Johnson ELV, Platt RG: Partial substitution of mycorrhizal fungi for phosphorus fertilization in the culture of citrus. Soil Sci Am J 42:926, 1978.
- Menge JA, Lembright H, Johnson ELV: Utilization of mycorrhizal fungi in citrus nurseries. Proc Int Soc Citriculture 1:129, 1977.
- 151. Menge JA, Raski DJ, Lider LA, Johnson ELV, Jones NO, Kissler JJ, Hemstreet CL:

### Mycorrhizas in Agriculture 💠 171

Interations between mycorrhizal fungi, soil fumigation, and growth of grapes in California. Am J Enol Viticulture 34:117, 1983.

- Mertz SM, Jr, Heithaus JJ III, Bush RL: Mass production of axenic spores of the endomycorrhizal fungus Gigaspora margarita. Trans Br Mycol Soc 72:167, 1979.
- Miller RM, Carnes BA, Moorman TB: Factors influencing survival of vesiculararbuscular mycorrhiza propagules during topsoil storage. J Appl Ecol 22:259, 1985.
- 154. Morandi S, Gianinazzi S, Gianinazzi-Pearson V: Intéret de l'endomycorhization dans la reprise et la croissance du Framboisier issu de multiplication végétative in vitro. Ann Amelior Plantes 29:623, 1979.
- 155. Mosse B: The influence of soil type and *Endogone* strain on the growth of mycorrhizal plants in phosphate deficient soils. Rev Ecol Biol Soc 9:529, 1972.
- 156. Mosse B: Plant growth responses to vesicular-arbuscular mycorrhizal. X. Responses of Stylosanthes and maize inoculation in unsterile soil. New Phytol 78:277, 1977.
- 157. Mosse B: Mycorrhiza in a sustainable agriculture. Biol Agric Hort 3:191, 1986.
- Mosse B, Thompson JP: Vesicular-arbuscular endomycorrhizal inoculum production. I. Exploratory experiments with beans (*Phaseolus vulgaris*) in nutrient flow culture. Can J Bot 62:1523, 1984.
- 159. Mosse B, Warner A, Clark CA: Plant growth responses to vesicular-arbuscular mycorrhiza. XIII. Spread of an introduced vesicular-arbuscular endophyte in the field and residual growth effects of inoculation in the 2nd year. New Phytol 90:521, 1982.
- 160. Mulder D (ed): "Soil Disinfestation: Some Scientific and Practical Contributions in the Field of Soil Disinfestation." Amsterdam: Elsevier, 1979.
- Nelsen CE, Safir GR: Increased drought tolerance of mycorrhizal onion plants caused by improved phosphorus nutrition. Planta 154:407, 1982.
- 162. Newbould P, Rangeley A: Effect of lime, phosphorus and mycorrhizal fungi on growth nodulation and nitrogen fixation by white clover (*Trifolium repens*) grown in U.K. hill soils. Pl Soil 76:105, 1984.
- 163. O'Bannon JH, Evans DW, Peaden RN: Alfalfa varietal response to seven isolates of vesicular-arbuscular mycorrhiza fungi. Can J Pl Sci 60:859, 1980.
- 164. Ocampo JA: Effect of crop rotations involving host and non host plants on vesiculararbuscular mycorrhizal infection of host plants. Pl Soil 56:283, 1980.
- Ojala JC, Jarrell WM, Menge JA, Johnson ELV: Influence of mycorrhizal fungi on mineral nutrition and yield of onion in saline soil. Agron J 75:255, 1983.
- 166. Ollivier B, Diem HG, Pinta M, Dommergues YR: Influence de l'infection endomycorhizienne sur la concentration en P et Zn des parties aeriennes de Vigna unguiculata cultive dans un sol. Colloques INRA 13:155, 1982.
- Owusu-Bennoah E, Mosse B: Plant growth responses to vesicular-arbuscular mycorrhiza. XI. Field inoculation responses in barley, lucerne and onion. New Phytol 83:671, 1979.
- 168. Pacovsky RS: Micronutrient uptake and distribution in mycorrhizal or phosphorusfertilised soybeans. Pl Soil 95:379, 1986.
- 169. Pairunan AK, Robson AD, Abbott LK: The effectiveness of vesicular-arbuscular mycorrhizas in increasing growth and phosphorus uptake of subterranean clover from phosphorus sources of different solubilities. New Phytol 84:327, 1980.
- Parvathi K, Venkateswarlu K, Rao AS: Toxicity of soil-applied fungicides and gypsum to the vesicular-arbuscular mycorrhizal fungus *Glomus mosseae* in groundnut. Can J Bot 63:1673, 1984.
- 171. Plenchette C, Fortin JA, Furlan V: Growth responses of several plant species to mycorrhizae in a soil of moderate P fertility. Mycorrhizal dependency under field conditions. Pl Soil 70:199, 1983.

- 172 🛇 Hall
- 172. Plenchette C, Furlan V, Fortin JA: Growth stimulation of apple trees in unsterilised soil under field conditions with VA mycorrhiza inoculation. Can J Bot 59:2003, 1981.
- 173. Pope PE, Chaney WR, Rhodes JD, Woodhead SH: The mycorrhizal dependency of four hardwood tree species. Can J Bot 61:412, 1983.
- 174. Poss JA, Pond E, Menge JA, Jarrell WM: Effect of salinity on mycorrhizal onion and tomato in soil with and without additional phosphate. Pl Soil 88:307, 1985.
- Powell CLI: Mycorrhizas in hill country soils. II. Effect of several mycorrhizal fungi on clover growth in sterilized soils. NZ J Agric Res 20:59, 1976.
- Powell CLI: Mycorrhizas in hill country soils. III. Effect of inoculation on clover growth in unsterile soil. NZ J Agric Res 20:343, 1977.
- 177. Powell CLI: Spread of mycorrhizal fungi through soil. NZ J Agric Res 22:335, 1979.
- Powell CLI: Inoculation of white clover and ryegrass seed with mycorrhizal fungi. New Phytol 83:81, 1979.
- Powell CLI: Inoculation of barley with efficient mycorrhizal fungi stimulates seed yield. Pl Soil 59:487, 1981.
- 180. Powell CLI: Selection of efficient VA mycorrhizal fungi. Pl Soil 68:3, 1982.
- Powell CLI: Phosphate response curves of mycorrhizal and non-mycorrhizal plants. III. Cultivar effects in *Lotus pedunculatus* Cav. and *Trifolium repens* L. NZ J Agric Res 25:217, 1982.
- Powell CLI: Field inoculation with VA mycorrhizal fungi. In "VA Mycorrhizas." Powell CLI, Bagyaraj DJ (eds): Boca Raton: CRC Press, 1984, p. 205.
- Powell CLI, Bagyaraj DJ: VA mycorrhizal innoculation of field crops. Proc Annu Conf Agron Soc NZ 12:85, 1982.
- 184. Powell CLI, Bagyaraj DJ (eds): "VA Mycorrhizas." Boca Raton: CRC Press, 1984.
- 185. Powell CL1, Clark GE, Verbene NJ: Growth response of four onion cultivars to several
- isolates of VA mycorrhizal fungi. NZ J Agric Res 25:465, 1982.
  186. Powell CLl, Daniel J: Growth of white clover in undisturbed soils after inoculation with efficient mycorrhizal fungi. NZ J Agric Res 21:675, 1978.
- Powell CLI, Groters M, Metcalfe D: Mycorrhizal inoculation of a barley crop in the field. NZ J Agric Res 23:107, 1980.
- Rangeley A, Daft MJ, Newbould P: The inoculation of white clover with mycorrhizal fungi in unsterile hill soils. New Phytol 92:89, 1982.
- 189. Reeves BF, Wagner D, Moorman T, Kiel J: The role of endomycorrhizae in revegetation practices in the semi-arid west. I. A comparison of incidence of mycorrhizae in severely disturbed vs natural environments. Am J Bot 66:6, 1979.
- 190. Rich JR, Bird GW: Association of early-season vesicular-arbuscular mycorrhizae with increased growth and development of cotton. Phytopathology 64:1421, 1974.
- 191. Rives CS, Bajwa MI, Liberta AE, Miller RM: Effects of topsoil storage during surface mining on the viability of VA mycorrhiza. Soil Sci 129:253, 1980.
- 192. Ross JP: Effect of phosphate fertilization on yield of mycorrhizal and nonmycorrhizal soybeans. Phytopathology 61:1400, 1971.
- Ross JP, Harper JA: Effect of endogone mycorrhiza on soybean yields. Phytopathology 60:1552, 1970.
- 194. Ross JP, Ruttencutter R: Population dynamics of two vesicular-arbuscular endomycorrhizal fungi and the role of hyperarasitic fungi. Phytopathology 67:490, 1977.
- 195. Rovira AD: Studies on soil fumigation. I. Effects on ammonium, nitrate, and phosphate in soil and on growth, nutrition and yield of wheat. Soil Biol Biochem 8:241, 1976.
- 196. Saif SR: The influence of soil aeration on the efficiency of vesicular-arbuscular mycorrhizas. II. Effect of soil oxygen on growth and mineral uptake in *Eupatorium*

#### Mycorrhizas in Agriculture $\diamond$ 173

odoratum L., Sorghum bicolor (L.) Moench and Guizotia abyssinica (L.F.) Cass. inoculated with vesicular-arbuscular mycorrhizal fungi. New Phytol 95:405, 1983.

- 197. Saif SR, Khan AG: The effect of vesicular-arbuscular mycorrhizal associations on growth of cereals. II. Effects on barley growth. Pl Soil 47:17, 1977.
- Salinas JG, Sanz JI, Sieverding E: Importance of VA mycorrhizae for phosphorus supply to pasture plants in tropical oxisols. Pl Soil 84:347, 1985.
- 199. Salt GA: The increasing interest in 'minor pathogens'. In Schippers B, Gams W (eds): 'Soil-Borne Plant Pathogens.'' London: Academic Press, 1979, p 289.
- Sanders FE, Tinker PB, Black RLB, Palmerley SM: The development of endomycorrhizal root systems. I. Spread of infection and growth-promoting effects with four species of VA endophyte. New Phytol 78:257, 1977.
- Schenck NC, Hinson K: Response of nodulating soybeans to a species of *Endogone* mycorrhiza. Agron J 65:849, 1973.
- Schenck NC, Kellam MK: "The Influence of Vesicular-Arbuscular Mycorrhizae on Disease Development, Bulletin 798 (Technical)." Gainesville: Agricultural Experiment Stations, University of Florida, 1978.
- 203. Schenck NC, Smith GS: Responses of six species of vesicular-arbuscular mycorrhizal fungi and their effects on soybean at four soil temperatures. New Phytol 92:193, 1982.
- Schubert A, Hayman DS: Plant growth responses to vesicular-arbuscular mycorrhiza. XVI. Effectiveness of different endophytes at different levels of soil phosphate. New Phytol 103:79, 1986.
- Schwab SM, Menge JA, Leonard RT: Comparison of stages of vesicular-arbuscular mycorrhiza formation in sudan-grass grown at two levels of phosphorus nutrition. Am J Bot 70:1225, 1983.
- Sieverding E: Influence of soil water regimes on VA mycorrhiza. III. Comparison of three mycorrhizal fungi and their influence on transpiration. Acker Pflanzenbau 153:52, 1984.
- Siqueira JO, Hubbell DH, Kimbrough JW, Schenck NC: Stachybotrys chartarum antagonistic to azygspores of Gigaspora margarita in vitro. Soil Biol Biochem 16:679, 1984.
- Siqueira JO, Hubbell DH, Mahmud AW: Effect of liming on spore germination, germ tube growth and root colonization by vesicular-arbuscular mycorrhizal fungi. Pl Soil 76:115, 1984.
- Smith GS, Roncadori RW: Responses of three vesicular-arbuscular mycorrhizal fungi at four soil temperatures and their effects on cotton growth. New Phytol 104:89, 1986.
- 210. Smith SE, Bowen GD: Soil temperature, mycorrhizal infection and nodulation of *Medicago truncatula* and *Trifolium subterraneum*. Soil Biol Biochem 11:469, 1979.
- 211. Smith SE, Gianinazzi-Pearson V: Physiological interactions between symbionts in vesicular-arbuscular mycorrhizal fungi. Annu Rev Pl Physiol 38:in prep, 1988.
- Snellgrove RC, Stribley DP: Effects of pre-inoculation with a vesicular-arbuscular mycorrhizal fungus on growth of onions transplanted to the field as multi-seeded peat modules. Pl Soil 92:387, 1986.
- Sreeramulu KR, Bagyaraj DJ: Field responses of chilli to VA mycorrhiza on black clayey soil. Pl Soil 93:299, 1986.
- 214. Stahl PD, Smith WK: Effects of different geographic isolates of *Glomus* on the water relations of *Agropyron smithii*. Mycologia 76:261, 1984.
- Strong ME, Davies FT: Influence of selected vesicular-arbuscular mycorrhizal fungi on seedling growth and phosphorus uptake of *Sophora secundiflora*. Hort Sci 17:620, 1982.

### 174 $\diamond$ Hall

- Swaminathan K, Verma BC: Symbiotic effect of vesicular-arbuscular mycorrhizal fungi on the phosphate nutrition of potatoes. Proc Indian Acad Sci 85:310, 1977.
- 217. Sylvia DM, Schenck NC: Germination of chlamydosphores of three *Glomus* species as affected by soil matric potential and fungal contamination. Mycologia 75:30, 1983.
- Sylvia DM, Schenck NC: Application of superphosphate to mycorrhizal plants stimulates sporulation of phosphorus tolerant vesicular-arbuscular mycorrhizal fungi. New Phytol 95:655, 1983.
- 219. Tavares M, Hayman DS: Soil pH preference of different VA mycorrhizal endophytes. In "Rothamsted Experimental Station Report for 1982, Part 1." Harpenden: Rothamsted Experimental Station, 1983, p 218.
- Tester M, Smith FA, Smith SE: Phosphate inflow into *Trifolium subterraneum* L.: Effects of photon irradiance and mycorrhizal infection. Soil Biol Biochem 17:807, 1985.
- 221. Tommerup IC: Temperature relations of spore germination and hyphal growth of vesicular-arbuscular mycorrhizal fungi in soil. Trans Br Mycol Soc 81:381, 1983.
- 222. Vanderzaag P, Fox RL, De La Pena RS, Yost RS: P nutrition of cassava, including mycorrhizal effects on P, K, S, Zn and Ca uptake. Field Crops Res 2:253, 1979.
- Van Nuffelen M, Schenck NC: Spore germination, penetration, and root colonization of six species of vesicular-arbuscular mycorrhizal fungi on soybean. Can J Bot 62:624, 1984.
- 224. Wang GA, Stribley DP, Tinker PB, Walker C: Soil pH and vesicular-arbuscular mycorrhizas. In Fitter AH, Atkinson D, Read DJ, Usher MB (eds): "Ecological Interactions in Soil: Plants, Microbes and Animals." Oxford: Blackwell, 1985, p 219.
- 225. Warner A: Re-establishment of indigenous vesicular-arbuscular mycorrhizal fungi after topsoil storage. Pl Soil 73:387, 1983.
- 226. Warner A, Gee P, Fyson A: Studies on the infectivity of fungal mycelium. In "Rothamsted Experimental Station Report for 1982, Part 1." Harpenden: Rothamsted Experimental Station, 1983, p 219.
- Wilson JM: Competition for infection between vesicular-arbuscular mycorrhizal fungi. New Phytol 97:427, 1984.
- 228. Withers LA, Alderson PD (eds): "Plant Tissue Culture and Its Agricultural Applications." London: Butterworths, 1986.
- Yost RS, Fox RL: Contribution of mycorrhizae to P nutrition of crops growing on an oxisol. Agron J 71:903, 1979.
- Young CC, Juang TC, Guo HY: The effect of inoculation with vesicular-arbuscular mycorrhizal fungi on soybean yield and mineral phosphorus utilization in subtropicaltropical soils. Pl Soil 95:245, 1986.

## ADVANCES IN BIOTECHNOLOGICAL PROCESSES VOLUME 9

# **Biotechnology** in Agriculture

### Editor Avshalom Mizrahi

Israel Institute for Biological Research Ness Ziona, Israel

Alan R. Liss, Inc., New York

# Appendix 6. Effects of fungicides on containerised plants in Finland.

Tarja Laatikainen Side effects of nursery fungicides on ectomycorrhiza of Scots pine seedlings. *In*: EUROSOIL 2004, September 04 to 12, Freiburg, Germany. www.bodenkunde2.uni-freiburg.de/eurosoil/abstracts/id771 Laatikainen.pdf

### Abstract (abridged)

About 150 million forest tree seedlings are annually produced in Finnish forest nurseries. During last two decades container seedlings have extensively replaced barerooted seedlings. In containers seedlings are growing as dense moist mats, which is favourable to pathogenic fungi. Furthermore, in Finland seedlings are usually stored over winter outdoors under the snow cover, which allow some fungi, like scleroderris canker (*Gremmeniella abietina* Lagerb.), and snow blights, to spread from one container to another. Therefore, routine controls for fungal diseases with fungicides are considered to be a necessary forest nursery practice, and there is practically no seedling production in Finland without fungicide treatments.

Fungicides chlorothalonil and propiconazole have become common forest nursery practice for control of scleroderris canker and snow blights of conifers (e.g. *Phacidium infestans* P. Karst. and *Herpotrichia juniperi* Duby) during over winter cold storage. The repeated and long-term use of fungicides has raised the concern of the side effects of pesticides on soil microorganisms, especially on ectomycorrhizal infection of seedlings after outplanting.

In the preset study the side effects of the fungicides, chlorothalonil and propiconazole, on ectomycorrhizal fungi on Scots pine (*Pinus sylvestris* L. Karst.) seedlings have been evaluated both in laboratory and field experiments. Toxicity tests were performed with pure culture tests on agar petri dishes, where the fungal growth was measured as colony diameter, and in liquid pure cultures, where the growth was determined as mycelium biomass and ergosterol concentration. Fungicide effects on nutrient uptake and allocation by mycorrhizal fungi to symbiont seedling were studied both in allocation tests in pure cultures, and in laboratory microcosms with Scots pine seedlings inoculated with *Paxillus involutus* or *Hebeloma* cf. *longicaudum*, as well as, in a field experiment in a forest nursery.

Both chlorothalonil and propiconazole had a clear inhibitory effect on the growth of almost all tested mycorrhizal fungi. Allocation tests showed that ectomycorrhizal fungi have differential capability to take up ammonium, and propiconazole might influence on these processes depending on a species of ectomycorrhizal fungus. Propiconazole induced free amino acid arginine synthesis both in pure culture tests with *P. involutus* mycelium, and in shoot of inoculated Scots pine seedling. Noteworthy was the accumulation of arginine in samples both from non-mycorrhizal and mycorrhizal seedlings. Chlorothalonil caused growth reduction and a retarded frost hardening in forest nursery container seedlings. The effect can be seen still two years later as changes in concentrations of total nitrogen and total free amino acids. Results of this study may indicate a stress-related influence of both fungicides in Scot pine seedlings.